

# Made in Poland

Lena Lighting S.A. is a leading Polish manufacturer of high quality lighting fixtures. Since 2005 listed on the main market of the Warsaw Stock Exchange in Warsaw, Poland. We design, develop and manufacture professional lighting solutions.

Our products are present on both the domestic and foreign markets. We are a leading Polish exporter in lighting industry, present at ca. 70 markets worldwide. Since 32 years, we respond to the needs of our demanding customers at home and abroad with unflagging passion and commitment.

We provide technologically advanced solutions in the field of Architectural, Office & Industrial Lighting. Our Workplace Lighting systems are especially appreciated in Western Europe and Scandinavia, where they are considered professional and high-quality products.

32+

Years of expierence



We constantly expand and modernize our production lines.

Środa Wielkopolska, Poland



# Values

### 01 / 04 — Passion and professionalism

Our company was born out of fascination with light. For 32 years of running our business, we have gained knowledge and competences, thanks to which we can design and manufacture even the most complex lighting systems

### 02 / 04 — Inspiration and design

We make sure that our products are distinguished not only by the best parameters, but also by unique design. We believe that the space that surrounds us has a real impact on our well-being. We create our products having the above in mind.

# 03 / 04 — Innovation and development

We offer technologically advanced solutions. We constantly invest in the development of our research centre and state-of-the-art production lines. We develop dynamically with the advancement of technology.

# 04 / 04 — Sustainable development

We have placed environmental management at the heart of our business, implementing a system that minimises any negative impact on the natural environment. We are ISO 14001 certified.




Design perfectly
Create consistently
Offer comprehensively
Hit precisely

In the design of new luminaires our employs the latest technological achievements. We create luminaires based on electronic systems from renowned producers that enable considerable energy saving and improve the quality of illumination.

We use the latest generation of energyefficient fluorescent lamps and light-emitting diodes as the sources of light. This translates into measurable economic and environmental benefits.

Our Research and Development Department specialists keep working on raising the quality standards. Our luminaires comply with the international certification standards that guarantee high efficiency, long life of the product and energy saving.



We are responsible for the highest quality of lighting.

**——— 01** / 10

# **Industrial** lighting

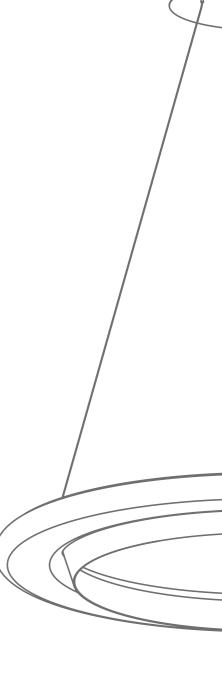
Tytan LED Pro	22
Tytan Multi LED	23
Tytan 2 LED	24
Tytan 2 LED Endura	25
Tytan 2 LED Hall	26
Tytan 2 LED Chemo	27
Tytan 2 LED 24-48V	28
Tytan 2 LED Basic	29
Tytan 2 LED Basic Multi	30
Industry IP66 LED	32
Industry IP66 LED Endura	33
Industry IP66 LED MR	34
Industry 2 LED	35
Industry IP40 LED	36
Linea 2 LED	37
Linea 3 LED	38
Tube LED Evo 2	40
Mimo 2 LED	41
Oculus LED	46
Oculus LED UGR	47
Oculus LED Endura	48
Oculus LED Mini	49
Oculus LED Mini LIGP	50

Oculus LED P1	51
Oculus LED P2	52
Hulk 2 LED Basic	54
Hulk 2 LED Mini Basic	55
Quest 2 LED HB	58
Quest 2 LED Endura HB	59
Quest 2 LED	60
Vigo M LED	62
Flato FL LFD	63

# **———** 02 / 10

# Architectural lighting

Sizzano	68
Solanto - suspended	70
Solanto - surface	72
Solanto Duo	74
Solanto Quattro	76
Baris 40 LED - surface	82
Baris 40 LED - suspended	83
Baris 40 LED UGR	84
Baris 40 LED Bracket	86
Baris 52 LED - suspended	88
Baris 52 LED - surface	90
Baris 52 LED - recessed	91
Baris 52 LED X/T/L	92
Tripact LED	94
Corpact LED	95
Solpact LED	96
Lungo LED	97
Piatto LED 610	98
Piatto LED 340	99
Elegante LED System	100
Arto 2 LED	102
Terra 2 LED	103
Terra 2 LED Long	104



**———** 03 / 10

# Office lighting

SQ 600 LED	110
SQ 300 LED Plus	111
Madera 3 LED	112
Compact LED Evo - recessed	114
Compact LED Evo - surface	115
Compact LED Evo 1200	116
Compact Solid LED	117
Compact LED Evo - suspended	118
Compact LED Evo 1200	119
Madera Altus LED Evo	120

Capella LED Plus	121
Coria LED	122
Tablo LED - recessed	123
Tablo LED	126
Doblo LED	127
Indo PLX LED Evo	128
Plano LED Evo	129
Vespo LED	130
Vector 3 LED	131

**———** 04 / 10

# Investment lighting / downlights

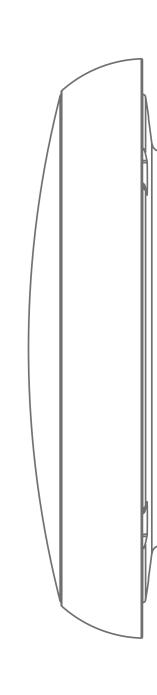
SQ 160 LED Plus - surface	136
SQ 160 LED Plus - recessed	137
RQ 160 LED Plus - surface	138
RQ 160 LED Plus - recessed	139
SQ 100 LED Plus - surface	140
SQ 100 LED Plus - recessed	141

RQ 100 LED Plus - recessed	142
Swing LED Evo	144
DL 220 LED Evo	145
DLN 220 LED Evo	146
Nectra LED Plus	147

**———** 05 / 10

# ■ Investment lighting / bulkheads

Dione LED Plus	154
Dione LED Plus Multi	155
Dione LED Plus Asymmetric	156
Capella LED Plus	160
Capella LED Plus IoT	161
Proxima LED Evo Plus	162
Camea LED Evo 2	163
Camea Pro LED Evo	164
Phobos LED	165
Gamma LED	166
Gamma LED Basic	167
Mercury LED	168
Deimos LED Plus	169
Saturn LED	170
Coral LED Evo Plus	171
Callisto LED Evo	172
Teo LED	173
Portal LED Basic	176
Square LED Basic	177
Vega LED	178
Point LED	179
Oval LED	180
Oval LED Evo	181
Oval LED Basic	182



**———** 06 / 10

# Street lighting

Tiara LED Pro	190
Tiara LED	191
Corona Street LED Evo 2 Pro	192
Corona Street LED Evo 2	193
Corona Street LED Evo	194

Astra LED	198
Astra LED 12-24V	199
Mitra LED	200
Mitra LED Basic	201
Leo Park LED	202

**———** 07 / 10

# Medical lighting

Compact LED Hygienic	208
Compact LED Evo IP65	209
Compact LED Evo 1200 IP65	210

Labo LED	211
Labo LED 1200x600	214
Labo LED 1200x300	215

**———** 08 / 10

# Bactericidal and virucidal lamps

UV-C Sterilon Hepa	224
UV-C Sterilon Flow	225
UV-C Sterilon Flow Premium	226
UV-C Sterilon Air	228
UV-C Sterilon Air Light	229
UV-C Sterilon Car	230
UV-C Sterilon Air Z1	232

UV-C Sterilon Air Light Z4	233
UV-C Sterilon Square PP	234
UV-C Sterilon Square Hepa	236
UV-C Sterilon Square Hepa 2	237
UV-C Sterilon Square	238
UV-C Sterilon	240

**———** 09 / 10

# ■ Investment lighting / emergency

Dot CS LED	244
Dot CR LED	245
Lumax S LED	246

**——— 10** / 10

# ■ Intelligent light management system

Clue City	250
Clue In	252
Dali / Dali 2	254
Internet of things - IoT	254
Corridor function	254

DIMM 1-10V control	254
PIR - Passive infrared sensor	254
Tunable white	255
Radio motion sensor	255
Lighting Control System	255

#### Accessories

Industrial lighting	256
Office & architectural lighting	260
Street lighting	261

#### Technical symbols

Maximum luminous flux per watt	max. 178 lm/W
Ingress protection class	IP66
Impact resistance class	IK10
Insulation protection class 1, 2, 3	1, 11, 111



Photos presented in the catalogue are illustrative and may differ from a real product appearance. Manufacturer reserves its right to change technical data of products without prior information.

Date of publication: 14.12.2021

# Industrial lighting



# Your top choice for industry

Tytan LED family is an industrial luminaires dedicated to LED technology. It represents the next generation of luminaires, distinguished by extremely high luminous efficiency and characterised by the highest energy saving and excellent technical parameters.

The luminaire's heart is a highly efficient LED light module with a lifetime of over 196.000h. Tytan LED Pro is distinguished by exceptional, reaching 178 lm/W, efficiency on the market. It emits light of high homogeneity (SDCM  $\leq$ 3) and is characterised by IK09 mechanical impact resistance and IP67 ingress protection.

178 max lm/W

196.000 h

# **Tytan LED** family



**○**↑ **Tytan LED Pro** 

Highest quality & top performance

02 Tytan Multi LED

4-step luminous flux & power regulation

03 Tytan 2 LED

Versatility of applications

**○**4 Tytan 2 LED Endura

Thermal resistance means more options

05 Tytan 2 LED Hall

Narrow light distribution

Chemical resistance thanks to PCT-G

**○7** Tyan 2 LED 24-48V

Luminaire for low voltage installations

08 Tytan 2 LED Basic

Excellent price-quality ratio

Excellent price-quality ratio and even more

Non-standard solutions allow the customer

to make even better use of the lamp.

Efficiency and innovation



Adjusting the luminaire to the dedicated space are the result of thinking and designing focused on the satisfaction and benefits of the investor, contractor and user of the product.

The MULTI function allows you to independently control the power and luminous flux of the luminaire. The dedicated microswitch allows to independently choose the level of luminous flux/luminaire power. The priority may be to obtain a sufficiently high value of the luminous flux or to save electricity. This solution is especially practical in places where the use of the illuminated space changes, and along with it, the standards and lighting needs change.

The Tytan LED family uses an innovative solution consisting in integrating the diffuser with the LED module. As a result, the assembly and quick replacement of the entire light module is facilitated. This is especially important in the case of service or efficient modernisation of lamps over the years - changes to more modern solutions, without the need to disassemble the entire lamps.



#### Easy replace LED module

Suspended diffuser integrated with a mounting panel saves time and increases working comfort of installers and service workers.



#### More control with multi function

Thanks to dedicated microswitch, the MULTI function allows you to independently control the power and luminous flux of the luminaire.



#### 100 mm mounting tolerance

Adjustable brackets with a mounting tolerance of +/- 50 mm to facilitate and speed up the process of surface mounting



#### **Quick connectors**

Rapid-A and Rapid-D versions enables an extremely fast and easy power feed and does not require opening the luminaire.



# design

# **R&D process**

Designing the second generation of successful luminaires has been a big challenge I had to face. Customer expectations for the product are huge. Quality, energy efficiency, safety and ergonomics are not enough.

These were provided by the first generation of Tytan Led. The next one must bring added value.

In the course of research and searching for the best solutions – with the use of more effective LEDs - I was able to obtain greater efficiency and luminous flux at the same power.

As a result, the customer will receive a product that is proven and appreciated on the market with even better parameters and savings in the operation process.

Michał Jaraczewski, Designer







# **Tytan LED Pro**

max. 178 lm/W IP67 IK09 |

Light source:	LED module
Nominal power range [W]:	13, 24, 29, 33, 40, 47, 59, 70
Luminous flux range [lm]:	2500, 4350, 5450, 6300, 7500, 8700, 10900, 12000
Colour temperature [K]:	4000
Mounting version:	surface, suspended

Material of the body:	PC
Colour of the body:	grey
Diffuser material:	PC
Diffuser type:	MAT
Dimensions A/B/C [mm]:	1152/85/80, 1432/85/80

#### Features:

- Very high efficiency >170 lm/W
- High ingress protection and impact resistance
- Easy and fast assembly
- Replaceable light module
- Branded components, INOX clips
- Large range of mounting tolerance +/- 50 mm

grey
PC
MAT
1152/85/80, 1432/85/80

# Tytan Multi LED


Light source:	LED module
Nominal power range [W]:	13 - 24, 16 - 29, 26 - 47, 33 - 59
Luminous flux range [lm]:	2500 - 4350, 3150 - 5450, 5000 - 8700, 6300 - 10900
Colour temperature [K]:	4000
Mounting version:	surface, suspended


Material of the body:	PC
Colour of the body:	grey
Diffuser material:	PC
Diffuser type:	MAT
Dimensions A/B/C [mm]:	1152/85/80, 1432/85/80


max. 175 lm/W

IP67 IK09

- Power and luminous flux can be adjusted
- Very high efficiency >170 lm/W
- Save stock space
- High energy saving
- High ingress protection
- Replaceable light module










max. 161 lm/W IP66 IK09 |, ||

Light source:	LED module
Nominal power range [W]:	16, 28, 35, 42, 47, 55, 69
Luminous flux range [lm]:	2650 - 11300
Colour temperature [K]:	3000, 4000, 5000
Mounting version:	surface, suspended

Material of the body:	PC
Colour of the body:	grey
Diffuser material:	PC
Diffuser type:	MAT
Dimensions A/B/C [mm]:	1152/85/80, 1432/85/80

#### Features:

- Very high efficiency
- High ingress protection
- High impact resistance
- Replaceable light module
- High uniformity of light SDCM ≤3
- Wide range of available luminous fluxes




# Tytan 2 LED Endura

Light source:	LED module
Nominal power range [W]:	28, 35, 43, 49, 55, 69
Luminous flux range [lm]:	4750, 5950, 7050, 8200, 9050, 11300
Colour temperature [K]:	4000
Mounting version:	surface, suspended

Material of the body:	PC
Colour of the body:	grey
Diffuser material:	PC
Diffuser type:	MAT
Dimensions A/B/C [mm]:	1152/85/80, 1432/85/80

#### Features:

- $\bullet$   $\,$  Operation in high +60° and low temperatures -40°
- Branded components, INOX clips
- Large range of mounting tolerance +/- 50 mm
- High impact resistance
- High efficiency
- Available service parts, replaceable light module



max. 155 lm/W IP66 IK09 |







# Tytan 2 LED Hall

LED module

55, 58, 69, 72

surface, suspended

4000

8200, 8250, 8350, 10200, 10300,

max. 144 lm/W IP66 IK09

Material of the body:	PC
Colour of the body:	grey
Diffuser material:	PC
Diffuser type:	transparent
Dimensions A/B/C [mm]:	1152/85/80, 1432/85/80

#### Features:

Light source:

Nominal power range [W]:


Luminous flux range [lm]:

Colour temperature [K]:

High efficiency

Mounting version:

- Designed for high storage premieses
- Available service parts
- Assembly up to 12 m high
- 3 types of light distributions to choose from
- Replaceable light module



Chemical resistance


# Tytan 2 LED Chemo

Light source:	LED module
Nominal power range [W]:	28, 35, 47, 69
Luminous flux range [lm]:	4550, 5650, 7850, 11300
Colour temperature [K]:	4000
Mounting version:	surface, suspended

Material of the body:	ABS
Colour of the body:	grey
Diffuser material:	PCT-G
Diffuser type:	MAT
Dimensions A/B/C [mm]:	1152/85/80 1432/85/80

IP66 IK09

- Body resistant to ammonia recommended for use in animal husbandry
- Very high ingress protection
- Easy and fast assembly
- High impact resistance
- Replaceable light module







# Tytan 2 LED 24-48V


max. 123 lm/W IP66 IK09 |||

Light source:	LED module
Nominal power range [W]:	19
Luminous flux range [lm]:	2750
Colour temperature [K]:	4000
Mounting version:	surface, suspended

Material of the body:	PC
Colour of the body:	grey
Diffuser material:	PC
Diffuser type:	MAT
Dimensions A/B/C [mm]:	1152/85/80

#### Features:

- Very high ingress protection
- Easy and fast assembly
- Dedicated to safe, low voltage supply 24-48V AC/DC
- High impact resistance
- Replaceable light module



# Tytan 2 LED Basic


Light source:	LED module
Nominal power range [W]:	30, 43, 44, 50, 52, 75
Luminous flux range [lm]:	3900 - 10000
Colour temperature [K]:	4000
Mounting version:	surface, suspended,

Material of the body:	PC
Colour of the body:	grey
Diffuser material:	PC
Diffuser type:	MAT,
Dimensions A/B/C [mm]:	1152/85/80, 1432/85/80

max. 133 lm/W

IP66 IK09

- High energy saving
- Very high ingress protection
- High impact resistance
- Value for money
- Replaceable light module
- Polish manufacturer availability of spare parts





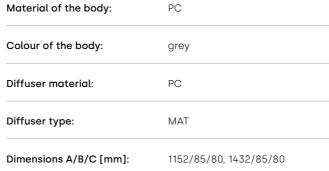
# Tytan 2 LED Basic Multi

max. 140 lm/W IP66 IK09 |


Light source:	LED module
Nominal power range [W]:	19 - 33, 23 - 40, 30 - 53, 34 - 62
Luminous flux range [lm]:	2500 - 3850, 3050 - 4750, 4200 - 6300, 4800 - 7300
Colour temperature [K]:	4000
Mounting version:	surface, suspended

Material of the body:	PC
Colour of the body:	grey
Diffuser material:	PC
Diffuser type:	MAT
Dimensions A/B/C [mm]:	1152/85/80, 1432/85/80

- Power and luminous flux can be adjusted
- Save stock space
- High energy saving
- High impact resistance
- High ingress protection
- Replaceable light module







**Industrial** lighting







# **Industry IP66 LED**

max.	IP66	IK08
163 lm/W	IPOO	INUO

Light source:	LED module
Nominal power range [W]:	14, 23, 26, 46, 67, 83, 85, 106, 170, 212
Luminous flux range [lm]:	2150 - 34000
Colour temperature [K]:	4000
Mounting version:	surface, suspended

Material of the body:	aluminium
Colour of the body:	grey
Diffuser material:	glass
Diffuser type:	transparent, PRM, MAT
Dimensions A/B/C [mm]:	1150/55/55, 1450/55/55, 1250/135/104,1550/135/55

#### Features:

- Aluminium body and diffuser made of tempered glass
- Quick connector for safe and quick mounting
- Mounting bracket on the entire length
- Slim luminaire does not collect dirt
- Dedicated to harsh industrial conditions
- 3 types of light distribution, dedicated to high rooms

Material of the body:	aluminium
Colour of the body:	grey
Diffuser material:	glass
Diffuser type:	transparent, PRM, MAT
Dimensions A/B/C [mm]:	1150/55/55, 1450/55/55, 1250/135/104.1550/135/55


# Industry IP66 LED Endura

Light source:	LED module
Nominal power range [W]:	54, 62
Luminous flux range [lm]:	8900, 10500
Colour temperature [K]:	4000
Mounting version:	surface, suspended

Material of the body:	aluminium
Colour of the body:	grey
Diffuser material:	glass
Diffuser type:	transparent
Dimensions A/B/C [mm]:	1150/63/55, 1450/63/55

IP66 IK08

- Dedicated to work in very high temperatures
- Aluminium body and diffuser made of tempered glass
- Very high ingress protection
- High impact resistance
- Dedicated to harsh industrial conditions
- Quick connector for safe and quick mounting







# **Industry IP66 LED MR**

max. 148 lm/W IP66 IK08

Material of the body:	aluminium	Light source:	LED module	Material of the body:	galvanized steel sheet
Colour of the body:	grey	Nominal power range [W]	: 45, 61, 66, 76, 91, 106, 134, 147	Colour of the body:	silver
Diffuser material:	glass	Luminous flux range [lm]:	6800 - 23600	Diffuser material:	PC
Diffuser type:	transparent	Colour temperature [K]:	4000	Diffuser type:	MAT
Dimensions A/B/C [mm]:	1173/205/125, 1473/205/125, 1473/273/170	Mounting version:	surface, suspended	Dimensions A/B/C [mm]:	1210/137/70, 1490/137/70, 1490/190/70

#### Features:

Light source:

Nominal power range [W]:

Luminous flux range [lm]:

Colour temperature [K]:

Mounting version:

• Aluminium body and diffuser made of tempered glass

LED module


255, 318, 424

35900 - 68000

4000


suspended

- High impact resistance
- Dedicated to harsh industrial conditions
- Very high luminous flux up to 68.000 lm
- 3 types of light distribution, dedicated to high rooms



#### Features:

- Wide range of luminous flux from 6.800 to 24.000 lm
- High ergonomics and easy mounting
- Body made of galvanized sheet resistant to environmental conditions
- 3 types of light distributions to choose from
- High luminous efficacy
- Suspended mounting panel



max. 161 lm/W

IP23 IK07





# **Industry IP40 LED**

max. 148 lm/W IP40 IK06

Linea	2	LED	)

Light source:	LED module
Nominal power range [W]:	50, 73, 118
Luminous flux range [lm]:	7600, 10530, 17450
Colour temperature [K]:	4000
Mounting version:	surface, suspended

Material of the body:	aluminium
Colour of the body:	grey
Diffuser material:	PC
Diffuser type:	MAT
Dimensions A/B/C [mm]:	1680/52/42

#### Features:

- High efficiency
- Aluminium body
- Fast mounting
- Luminous flux up to 17.000 lm
- Good value for money

Material of the body:	aluminium
Colour of the body:	grey
Diffuser material:	PC
Diffuser type:	MAT
Dimensions A/B/C [mm]:	1680/52/42

Light source:	LED module	Material of the body:	aluminium
Nominal power range [W]:	14, 24, 28, 36, 48, 51, 72, 73, 102, 146	Colour of the body:	grey
Luminous flux range [lm]:	2250 - 22100	Diffuser material:	PC
Colour temperature [K]:	4000	Diffuser type:	MAT
Mounting version:	surface, suspended	Dimensions A/B/C [mm]:	1680/52/42; 3360/52/42

#### Features:

- Product for creating light lines
- It shines along the entire length of the luminaire
- 3 types of light distribution,
- Wide range of luminous flux
- Easy and fast assembly
- Robust aluminium body



max. 157 lm/W

IP20 IK06





# Linea 3 LED

max. 144 lm/W

IP40 IK06 |


Light source:	LED module
Nominal power range [W]:	15, 25, 30, 38, 51, 54, 76, 77, 108, 155
Luminous flux range [lm]:	2150, 3600, 4300, 5300, 7100, 7600, 10500, 15200, 21000
Colour temperature [K]:	4000
Mounting version:	suspended, surface

Material of the body:	aluminium
Colour of the body:	grey
Diffuser material:	PC
Diffuser type:	MAT
Dimensions A/B/C [mm]:	1680/52/41; 3360/52/41

- Product for creating light lines
- It shines along the entire length of the luminaire
- 3 types of light distribution,
- Wide range of luminous flux
- Tool free assembly
- Replaceable light module











# **Tube LED Evo 2**

IP65 IK08 |, ||

Light source:	LED module
Nominal power range [W]:	14, 21, 28, 36
Luminous flux range [lm]:	1350 - 4200
Colour temperature [K]:	4000
Mounting version:	surface, suspended

Material of the body:	PC
Colour of the body:	silver, black
Diffuser material:	PC
Diffuser type:	transparent
Dimensions A/B/C [mm]:	785/45/42/, 1065/45/42/, 1346/45/42, 1626/45/42

#### Features:

- Universal application, modern design
- Very high ingress protection
- High impact resistance
- For office and warehouse
- Slim design elegant and matching any interior

material of the body.	
Colour of the body:	silver, black
Diffuser material:	PC
Diffuser type:	transparent
Dimensions A/B/C [mm]:	785/45/42/, 1065/45/42/, 1346/45/42, 1626/45/42

# Mimo 2 LED

---- Available basic standard version

Light source:	LED module
Nominal power range [W]:	13, 23, 30
Luminous flux range [lm]:	2050, 3600, 5000
Colour temperature [K]:	3000, 4000
Mounting version:	surface, suspended

Colour of the body:	white
Diffuser material:	PC
Diffuser type:	MAT
Dimensions A/B/C [mm]:	1230/45/50, 1510/45/50, 670/45/50

РС

Material of the body:

max. 150 lm/W

IP66 IK06 ||

- Very high ingress protection
- Low weight
- Assembly tolerance over the entire length
- Cables connected in 19 seconds without tools
- Through-wiring versions



# Highly efficient

# high-bay

We present modern HIGH-BAY luminaire constituting a new generation of luminaires dedicated to LED technology. Due to the use of highly efficient diodes, it is distinguished by very high luminous flux up to 49200 lm and luminous efficiency up to 176 lm/W. Its undeniable, noteworthy advantages include: durability, energy efficiency and ability to work in high temperatures up to 60°C and 75°C (Endura version).

Oculus LED is a great solution not only for large-format warehouse halls and logistics centres, but also a solution that will work well in demanding production conditions with high humidity, dust or temperature. Due to its high ingress protection, it can be mounted outside of buildings.

The luminaire uses a modern optical system. It is available in two versions. One with a glass diffuser (105° light distribution) and the other with a diffuser made of polycarbonate. The polycarbonate version can be delivered with a smooth diffuser (105° distribution) or a diffuser with an integrated linear lens matrix (55°, 75° light distribution).

176 max. lm/W

196.000 h



# **Oculus LED** family

different variants

**○**↑ Oculus LED

Very high luminous flux

02 Oculus LED UGR

Reduced glare level UGR <22

03 Oculus LED Endura

Environment with high ambient temperature

04 Oculus LED Mini

Compact size (diameter 32 cm)

05 Oculus LED Mini UGR

Reduced glare level UGR <22

06 Oculus LED P1

Mounting on the pole

07 Oculus LED P2

Mounting to the crossbar & surface


# Perfect heat dissipation management inspired by nature.

When designing Oculus LED, we went one step further.



The luminaire structure and materials used for its construction ensure excellent heat management. Due to the conduction and convection effects as well as the designed shapes and surface finish, heat is effectively removed from the luminaire, guaranteeing optimal thermal conditions for the operation of the power supply system.





Special body shape

The shape of the body with an integrated, effective heat sink and high-quality materials ensure maximum heat dissipation from the LED module.



Power supply system

The driver's external compartment, separated from the body, guarantees optimal thermal working conditions for the power supply system.



**Maxium temperature** 

Solutions concerning the luminaire's heat management have been modelled on natural phenomena. The heat sink design – based on branched architecture to dissipate heat as efficiently as possible – is inspired by the shape of plants.







# **Oculus LED**

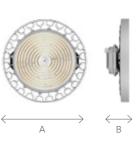
max. IP66 IK09 176 lm/W IP66 IK07

Light source:	LED module
Nominal power range [W]:	72, 73, 101, 104, 126, 141, 146, 206, 294
Luminous flux range [lm]:	12250 - 49200
Colour temperature [K]:	4000, 5700
Mounting version:	suspended

Material of the body:	powder coated aluminium
Colour of the body:	grey
Diffuser material:	PC, tempered glass
Diffuser type:	transparent,
Dimensions A/B [mm]:	Ø371/106

#### Features:

- Very high working temperature up to +60 degrees Celsius
- High luminous flux: up to 49.000 lm
- Very high efficiency even 170 lm/W
- Robust aluminium body, designed for effective heat dissipation
- 3 types of light distribution and version with a tempered glass diffuser
- Quick connector mounting is faster and cheaper



# **Oculus LED UGR**

Light source:	LED module
Nominal power range [W]:	74, 109, 129, 151, 218
Luminous flux range [lm]:	11300, 15900, 18700, 21500, 28800
Colour temperature [K]:	4000
Mounting version:	suspended, surface

Material of the body:	powder coated aluminium
Colour of the body:	grey
Diffuser material:	PC
Diffuser type:	transparent
Dimensions A/B [mm]:	Ø370/107

max. 153 lm/W

IP66 IK09

#### Features:

- Highbay with reduced glare effect. UGR < 20, <22
- High luminous efficiency of up to 154lm/W
- Very high working temperature up to +60 degrees Celsius.
- Robust aluminium body, designed for effective heat dissipation
- Quick connector mounting is faster and cheaper



46







# **Oculus LED Endura**

max. 140 lm/W IP66

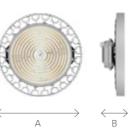
Light source:	LED module	Materia
Nominal power range [W]:	203	Colour
Luminous flux range [lm]:	28300, 27000, 26600	Diffuser
Colour temperature [K]:	4000	Diffuser
Mounting version:	suspended	Dimensi

Material of the body:	powder coated aluminium
Colour of the body:	grey
Diffuser material:	PC, tempered glass
Diffuser type:	transparent
Dimensions A/B [mm]:	Ø371/106

#### Features:

- The luminaire is dedicated to work in very high temperatures up to +75 degrees Celsius
- Robust aluminium body, designed for effective heat dissipation
- Branded components
- Dedicated to harsh industrial conditions
- Polish manufacturer availability of spare parts





# **Oculus LED Mini**

Light source:	LED module
Nominal power range [W]:	72, 73, 101, 104, 126, 141, 146
Luminous flux range [lm]:	11300, 15900, 18700, 21500
Colour temperature [K]:	3000, 4000, 5000, 5700
Mounting version:	suspended, surface

Material of the body:	powder coated aluminium
Colour of the body:	grey
Diffuser material:	PC
Diffuser type:	transparent
Dimensions A/B [mm]:	Ø320/107

#### Features:

- High working temperature +45 degrees Celsius
- High luminous efficiency
- Robust aluminium body, designed for effective heat dissipation
- Very high ingress protection
- Quick connector mounting is faster and cheaper



max. 167 lm/W IP66 IK09







# **Oculus LED Mini UGR**


max. 153 lm/W IP66 IK09 |

Light source:	LED module	Materio
Nominal power range [W]:	74, 109, 129, 151	Colour
Luminous flux range [lm]:	11300, 15900, 18700, 21500	Diffuse
Colour temperature [K]:	3000, 4000, 5000, 5700	Diffuse
Mounting version:	suspended, surface	Dimens

Material of the body:	aluminium
Colour of the body:	grey
Diffuser material:	PC
Diffuser type:	transparent
Dimensions A/B/C [mm]:	Ø320/110

#### Features:

- Highbay with reduced glare effect. UGR < 20, <22
- High luminous efficiency of up to 154lm/W
- High working temperature +45 degrees Celsius
- Robust aluminium body, designed for effective heat dissipation
- Quick connector mounting is faster and cheaper



# **Oculus LED P1**

Light source:	LED module
Nominal power range [W]:	146, 206, 294
Luminous flux range [lm]:	25500, 34650, 47500
Colour temperature [K]:	4000, 5700
Mounting version:	on the pole

Material of the body:	powder coated aluminium
Colour of the body:	grey
Diffuser material:	PC
Diffuser type:	transparent
Dimensions A/B/C [mm]:	Ø371/106

max. 160 lm/W

IP66 IK09

- Luminaire dedicated to mounting on a pole
- Robust aluminium body, designed for effective heat dissipation
- High luminous flux: up to 49,000 lm
- Very high ingress protection
- Quick connector mounting is faster and cheaper





# Oculus LED P2

max. 160 lm/W IP66 IK09 |


Light source:	LED module
Nominal power range [W]:	104, 126, 146, 206, 294
Luminous flux range [lm]:	18300, 21950, 34650, 47500
Colour temperature [K]:	4000, 5700
Mounting version:	to the crossbar, surface

Material of the body:	powder coated aluminium
Colour of the body:	grey
Diffuser material:	PC
Diffuser type:	transparent
Dimensions A/B [mm]:	Ø371/106

- Luminaire dedicated to mounting on a pole
- Robust aluminium body, designed for effective heat dissipation
- High luminous flux: up to 49,000 lm
- Very high ingress protection
- Quick connector mounting is faster and cheaper







Aplication of Oculus LED - Hydroponic cultivation.





### **Hulk 2 LED Basic**

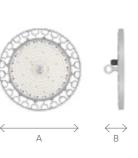
max. 104 lm/W IP66 IK09 |

Light source:	LED module
Nominal power range [W]:	119, 162
Luminous flux range [lm]:	13700, 19300
Colour temperature [K]:	4000
Mounting version:	surface, suspended

Material of the body:	powder coated aluminium
Colour of the body:	grey
Diffuser material:	PC
Diffuser type:	transparent
Dimensions A/B [mm]:	Ø371/35

#### Features:

- Very high power factor 0.99 (low capacitive reactive power)
- Polish manufacturer
- Availability of spare parts
- Robust aluminium body, designed for effective heat dissipation
- Quick connector mounting is faster and cheaper



# **Hulk 2 LED Mini Basic**

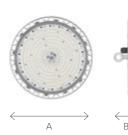
Light source:	LED module
Nominal power range [W]:	137, 151
Luminous flux range [lm]:	13500, 16400
Colour temperature [K]:	4000
Mounting version:	surface, suspended

Material of the body:	powder coated aluminium
Colour of the body:	grey
Diffuser material:	PC
Diffuser type:	transparent
Dimensions A/B [mm]:	Ø320/42

max. 109 lm/W

IP66 IK09

- Very high power factor 0.99 (low capacitive reactive power)
- Robust aluminium body, designed for effective heat dissipation
- Polish manufacturer
- Availability of spare parts
- Quick connector mounting is faster and cheaper



# **Quest 2 LED** family

We present the Quest 2 LED family of floodlights and high bay lamps. Their greatest asset is their versatility and multiplicity of applications - in accordance with the designer's vision, which assumed differentiation of individual variants of this lamp so as to be able to dedicate them to many places and objects.

Examples of application:

- industrial halls and warehouses
- ramps and infrastructure around the halls
- internal roads, parking lots
- market, show and sports halls
- sports fields and stadiums
- the facade of architectural objects
- historic buildings, monuments, billboards
- temporary lighting at a construction site
- emergency lighting in places where services work

Quest 2 LED lamps are characterized by high energy efficiency, reducing  ${\rm CO_2}$  emissions and allowing up to 65% savings compared to lamps fitted with traditional light sources.










High-bay













#### **Quest 2 LED HB**

LED module	Material of the body:	aluminium
108, 145, 216, 290	Colour of the body:	anthracite grey
14000 - 61800	Diffuser material:	tempered glass
4000, 5700	Diffuser type:	transparent

Dimensions:

#### Features:

Light source:

Nominal power range [W]:

Luminous flux range [lm]:

Colour temperature [K]:

Mounting version:

• Quick connector – mounting is faster and cheaper

suspended, surface

- Solid aluminium body
- 5 types of light distribution
- Branded components
- Very high luminous flux up to 61.800 lm
- High impact resistance



max. 140 lm/W

see datasheet


IP66 IK09 |

# **Quest 2 LED Endura HB**

Light source:	LED module	Material of the body:	aluminium
Nominal power range [W]:	108, 145, 216, 290	Colour of the body:	anthracite grey
Luminous flux range [lm]:	14700 - 40200	Diffuser material:	tempered glass
Colour temperature [K]:	4000	Diffuser type:	transparent
Mounting version:	suspended, surface	Dimensions:	see datasheet

#### Features:

- Very high ingress protection
- Solid aluminium body
- Diffuser made of tempered glass
- Highbay luminaire dedicated to applications in extreme temperatures: -40 to +60 degrees Celsius
- Polish manufacturer availability of spare parts



max. 139 lm/W IP66 IK09 |





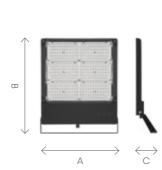
# **Quest 2 LED**


max. 158 lm/W IP66 IK09 |

Light source:	LED module
Nominal power range [W]:	27, 41, 54, 68, 82, 108, 109, 122, 145, 182, 184, 210, 243
Luminous flux range [lm]:	3600 - 30900
Colour temperature [K]:	3000, 4000, 5700
Mounting version:	surface

Material of the body:	powder coated aluminium
Colour of the body:	anthracite grey
Diffuser material:	tempered glass
Diffuser type:	transparent
Dimensions A/B/C [mm]:	436/472/79, 437/378/79

- Very high ingress protection
- Solid aluminium body
- 5 types of light distribution available
- Quick connector mounting is faster and cheaper
- Very high efficiency
- Slim aluminium body without heat sink fins is easy to clean





Aplication of Quest 2 LED in sports center at the 1st general secondary school in Gliwice.





# Vigo M LED

max. 95 lm/W IP65 IK10 |

Flato	FL	<b>LED</b>
-------	----	------------

max. 76 lm/W	IP44	IK07	П
-----------------	------	------	---

Light source:	LED module
Nominal power range [W]:	100, 200
Luminous flux range [lm]:	9350, 19000
Colour temperature [K]:	5000
Mounting version:	surface

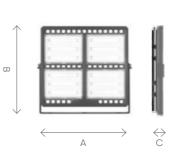
Material of the body:	aluminium
Colour of the body:	anthracite grey
Diffuser material:	РММА
Diffuser type:	PRM
Dimensions A/B/C [mm]:	414/235/57, 414/380/57

Light source:	LED module
Nominal power range [W]:	17, 41
Luminous flux range [lm]:	1750, 3800
Colour temperature [K]:	4000
Mounting version:	surface, wall mounted

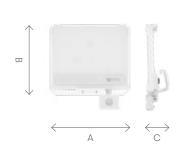
Material of the body:	РР
Colour of the body:	white, grey
Diffuser material:	PC
Diffuser type:	OPAL
Dimensions A/B/C [mm]:	285/261/64

#### Features:

- Very high ingress protection
- Robust aluminium body
- High power, up to 200 W
- Small dimension
- Very high power factor 0.99 (low capacitive reactive power)



- Light and handy
- Impact resistant
- Easy to carry and mount
- Fitted with dusk and motion sensor

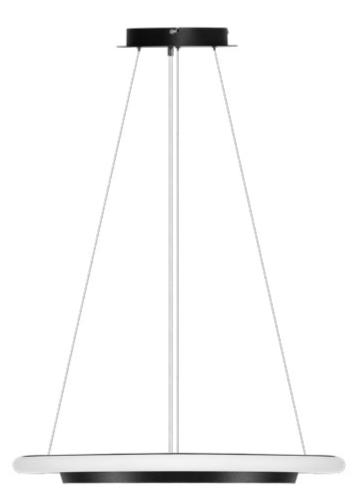


**Architectural** lighting









For years, Lena Lighting's team of experts has been supporting architects in preparing professional designs and delivering the highest quality lighting systems and lamps.

We use our knowledge and experience to propose the best solutions tailored to your needs, expectations and possibilities. We take on the most ambitious challenges and help realise the most daring visions. We inspire with non-standard ideas and possibilities. We combine the most advanced technology with a sound knowledge of lighting and passion for creation.

We support your vision





Sizzano IP40 I

Light source:	LED module
Nominal power range [W]:	21 - 37, 32 - 55
Luminous flux range [lm]:	2000 - 3800, 3100 - 5600
Colour temperature [K]:	3000, 4000
Mounting version:	suspended

Material of the body:	PC
Colour of the body:	black
Diffuser material:	PC
Diffuser type:	OPAL
Dimensions A/B [mm]:	Ø970/80, Ø630/50

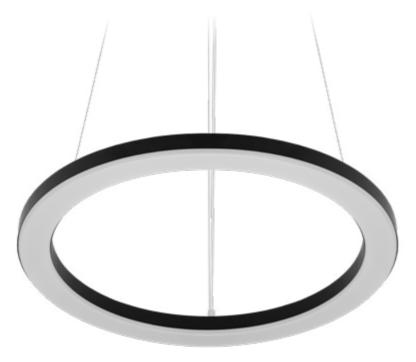
- Modern & catchy design
- Perfect light distribution on the diffuser
- Multi versions with adjustable power and flux settings
- Two different diameters
- Versions with DIMM-DALI control available





Aplication of Sizzano in modern aparrtment.





Solanto IP20 |

Light source:	LED module
Nominal power range [W]:	30 - 53
Luminous flux range [lm]:	2500 - 6100
Colour temperature [K]:	3000, 4000
Mounting version:	suspended

Material of the body:	steel
Colour of the body:	white, black
Diffuser material:	PS
Diffuser type:	OPAL
Dimensions A/B [mm]:	Ø602/32, Ø900/32

- Classic circle-shaped design
- Thermoformed diffuser
- Multi versions with adjustable power and flux settings
- Perfect light distribution on the diffuser
- Versions with DIMM-DALI control available





Aplication of Solanto in beuty & SPA centre.





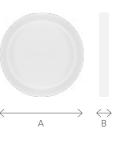
Solanto max. 116 lm/W IP20 |

Light source:	LED module
Nominal power range [W]:	30 - 53
Luminous flux range [lm]:	2500 - 6100
Colour temperature [K]:	3000, 4000
Mounting version:	surface

Material of the body:	steel
Colour of the body:	white, black
Diffuser material:	PS
Diffuser type:	OPAL
Dimensions A/B [mm]:	Ø602/68, Ø900/68

- Classic circle-shaped design
- Thermoformed diffuser
- Multi versions with adjustable power and flux settings
- Perfect light distribution on the diffuser
- Versions with DIMM-DALI control available

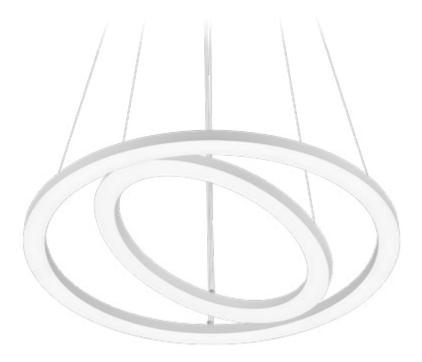






Application of Solanto in SPA & fitness centre.





# Solanto Duo


max. 122 lm/W IP20 |

Light source:	LED module
Nominal power range [W]:	26 - 54
Luminous flux range [lm]:	2200 - 6500
Colour temperature [K]:	3000, 4000
Mounting version:	suspended

Material of the body:	steel
Colour of the body:	white, black
Diffuser material:	PS
Diffuser type:	OPAL
Dimensions A/B [mm]:	Ø900/32

- Intriguing design
- Thermoformed diffuser
- Multi versions with adjustable power and flux settings
- Perfect light distribution on the diffuser
- Versions with DIMM-DALI control available





Aplication of Solanto Duo in modern aparrtment.






Solanto Quattro

Light source:	LED module
Nominal power range [W]:	30 - 53
Luminous flux range [lm]:	2500 - 6100
Colour temperature [K]:	3000, 4000
Mounting version:	suspended

Material of the body:	steel
Colour of the body:	white, black
Diffuser material:	PC
Diffuser type:	OPAL
Dimensions A/B/C [mm]:	Ø602/32, Ø900/32

# Features:

- Intriguing, custom design
- Several configuration options
- Thermoformed diffuser
- Multi versions with adjustable power and flux settings
- Perfect light distribution on the diffuser
- Versions with DIMM-DALI control available



Aplication of Solanto Quattro in modern office hall.

# The best solution for your office

The minimalist and unique design has been combined with an innovative approach in the field of energy saving and solutions that increase the comfort of working and staying in artificial light. Baris 40 LED & Baris 52 LED luminaires, has been designed in accordance with the Human Centric Lighting concept, which – when it comes to lighting design – puts people and their needs first.

The opal diffuser ensures an even distribution of light on the diffuser, which has a significant impact on the sense of comfort and well-being. This innovative luminaires combines the most important aspects of a modern approach to lighting design – maximum energy efficiency, functionality, possibility to create individual lighting installations and user comfort.



UGR >19
no glare effect

# Baris LED family



#### Baris 40 LED

Surface & suspended office lamp

#### **○2** Baris 40 LED UGR

Surface & suspended lamp with UGR>19

# **Baris 40 LED Bracket**

Bracket for wall mounting

# ∩4 Baris 52 LED

Surface, suspended & recessed office lamp

# **○5** Baris 52 LED X, T, L

Connectors for creating a variety of light lines

# The most important differences between 52 & 40 versions:

- Version 52 is a modular system with X,T,L connectors are available
- Version 52 enables the creation of light lines up to 25 meters without visible connections of the lampshade
- Version 52 has IP44 ingress protecion class
- Version 52 enables connection the luminaire with an ioT components
- Version 40 is available as a single, autonomous luminaire and is not available in a recessed version

# Impressive length of the profile without joints and the possibility to replace LED modules.

Baris 52 LED





of a uniform design

Baris 52 LED is an intelligent, energy-saving luminaire allowing for original lighting arrangements in offices and representative rooms.

Equipped with an ergonomic assembly system, it allows you to create as many as 6 meters of light lines without the need to join the profile and the diffuser, and to compose virtually unlimited strings as well as simple shapes and figures.

The luminaire's great advantage is its energy efficiency. It features the highest-class LED modules and intelligent solutions limiting electricity consumption.



More option with IoT

The luminaire's profile is compatible with intelligent IoT modules, which also allows to optimise the provided level and amount of light.



Easy replacement

The luminaire's modularity allow the replacement of electronic components such as the LED strip, power supply and the diffuser.



**Convenient installation** 

Convenient plastic clips connecting the lighting system with the luminaire's aluminum profile.



**Dedicated flexible diffuser** 

A dedicated flexible edge of the diffuser allows for IP44 tightness and up to 25 meters of uniformity of the diffuser.









# **Baris 40 LED**

max. 131 lm/W

IP44 / IP20

**Baris 40 LED** 

max. 131 lm/W

IP44 / IP20 |

Light source:	LED module
Nominal power range [W]:	16 - 50
Luminous flux range [lm]:	1300 - 5900
Colour temperature [K]:	3000, 4000
Mounting version:	surface

Material of the body:	aluminium
Colour of the body:	grey, white, black
Diffuser material:	PS
Diffuser type:	OPAL, PRM
Dimensions A/B/C [mm]:	1140/53/40/, 1421/53/40, 579/53/40

Light source:	LED module
Nominal power range [W]:	16 - 50
Luminous flux range [lm]:	1300 - 5900
Colour temperature [K]:	3000, 4000
Mounting version:	suspended


Material of the body:	aluminium
Colour of the body:	grey, white, black
Diffuser material:	PS
Diffuser type:	OPAL, PRM
Dimensions A/B/C [mm]:	1140/53/40/, 1421/53/40, 579/53/40

#### Features:

- Solid body
- Narrow mounting profile
- High luminous efficacy
- Compact design
- IP44 versions
- Vast selection of version, colour and length of the diffuser



- Solid body
- High luminous efficacy
- Compact design
- IP44 versions
- Suspended versions with the integrated suspension system
- Vast selection of version, colour and length of the diffuser







# **Baris 40 LED UGR**

max. 126 lm/W

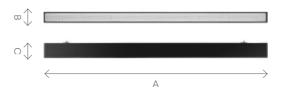
IP44/IP20


Light source:	LED module
Nominal power range [W]:	19 - 44
Luminous flux range [lm]:	2200 - 5100
Colour temperature [K]:	3000, 4000
Mounting version:	suspended, surface

Material of the body:	aluminium
Colour of the body:	grey, white, black
Diffuser material:	PS
Diffuser type:	PRM (upside-down)
Dimensions A/B/C [mm]:	1140/53/40, 1421/53/40

- No glare effect
- Narrow mounting profile
- High luminous efficacy
- Compact design
- IP44 versions
- Vast selection of version, colour and length of the diffuser











# **Baris 40 LED Bracket**

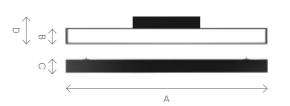
max. 85 lm/W | | | |

Light source:	LED module
Nominal power range [W]:	15, 16
Luminous flux range [lm]:	1100 - 1700
Colour temperature [K]:	3000, 4000
Mounting version:	surface - wall

Material of the body:	aluminium
Colour of the body:	grey, white, black
Diffuser material:	PS
Diffuser type:	OPAL, PRM
Dimensions A/B/C/D [mm]:	579/71/53/102

- Compact design
- IP44 versions
- Elegant, minimalist design
- Prestigious
- Solid body

Material of the body:	aluminium
Colour of the body:	grey, white, black
Diffuser material:	PS
Diffuser type:	OPAL, PRM
Dimensions A/B/C/D [mm]:	579/71/53/102





Aplication of Baris 40 bracket in hotel room.





# **Baris 52 LED**

max. 129 lm/W IP44 IK06 |


Light source:	LED module
Nominal power range [W]:	14 - 84
Luminous flux range [lm]:	1800 - 9600
Colour temperature [K]:	3000, 4000
Mounting version:	suspended

Material of the body:	aluminium
Colour of the body:	grey, white, black
Diffuser material:	PC
Diffuser type:	OPAL
Dimensions A/B/C [mm]:	1143-5623/52/69

- For creating lines up to 6 meters long without profile joints and up to 25 m with no need to join the diffuser
- Possible replacement of components
- Unprecedented vast selection of version, colour and length
- Version with UGR raster that meets the stringent UGR <19
- X,T,L connectors







Aplication of Baris 52 LED suspended version in office conference room.









# **Baris 52 LED**

Nominal power range [W]:

Luminous flux range [lm]:

Colour temperature [K]:

Mounting version:

max. 129 lm/W IP44 IK06

Material of the body:	aluminium
Colour of the body:	grey, white, black
Diffuser material:	PC
Diffuser type:	OPAL

Dimensions A/B/C [mm]:

#### Features:

Light source:

 For creating lines up to 6 meters long without profile joints and up to 25 m with no need to join the diffuser

LED module

1800 - 9600

3000, 4000

surface

14 - 84

- Possible replacement of components
- Unprecedented vast selection of version, colour and length
- Version with UGR raster that meets the stringent UGR <19</li>
- X,T,L connectors

<b>1</b>			
$\uparrow$	-		-
	<	A	$\longrightarrow$


1143-5623/52/69

# **Baris 52 LED**


Light source:	LED module
Nominal power range [W]:	9 - 64
Luminous flux range [lm]:	700 - 6900
Colour temperature [K]:	4000
Mounting version:	recessed in plasterboard ceilings

- Possible replacement of components
- Unprecedented vast selection of version, colour and length
- Version with UGR raster that meets the stringent UGR <19</li>
- Height of the lamp profile is reduced to 37mm
- Aluminium body

Material of the body:	aluminium
Colour of the body:	grey, black, white
Diffuser material:	PC
Diffuser type:	OPAL, UGR, PRM
Dimensions A/B/C [mm]:	586/69/37, 1145/69/37, 1425/69/37, 2265/69/37







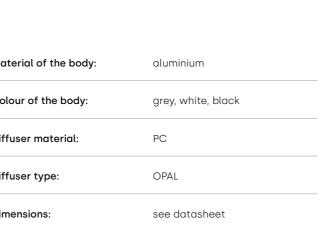
# Baris 52 LED X/T/L


IP20 IK06 |

Light source:	LED module
Nominal power range [W]:	13, 17
Luminous flux range [lm]:	2100, 1600
Colour temperature [K]:	4000
Mounting version:	universal

Material of the body:	aluminium
Colour of the body:	grey, white, black
Diffuser material:	PC
Diffuser type:	OPAL
Dimensions:	see datasheet

- Aluminium body
- Equipped with integrated electronics and a diffuser
- Universal solution for surface mounted and suspended versions of Baris 52 LED
- Create extraordinary opportunities to configure the light line





Aplication of Baris 52 LED suspended version with line connectors in restaurant.





# **Tripact LED**

IP40/IP20 IK07 |, ||

Light source:	LED module
Nominal power range [W]:	24, 42, 60
Luminous flux range [lm]:	2300, 2500, 3750, 4050, 5300, 6000
Colour temperature [K]:	3000, 4000
Mounting version:	recessed

Material of the body:	ABS
Colour of the body:	white
Diffuser material:	PMMA
Diffuser type:	OPAL
Dimensions A/B/C [mm]:	595/595/93

#### Features:

- Decorative diffuser
- Ceiling and wall installation possible
- For installation in modular ceilings
- Proven solution based on Compact LED

Material of the body:	ABS
Colour of the body:	white
Diffuser material:	РММА
Diffuser type:	OPAL
Dimensions A/B/C [mm]:	595/595/93

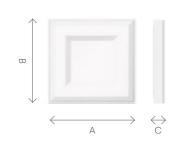
# **Corpact LED**

Light source:	LED module
Nominal power range [W]:	24, 42, 60
Luminous flux range [lm]:	2300, 2500, 3750, 4050, 5300, 6000
Colour temperature [K]:	3000, 4000
Mounting version:	recessed

Material of the body:	ABS
Colour of the body:	white
Diffuser material:	РММА
Diffuser type:	OPAL
Dimensions A/B/C [mm]:	595/595/93

# Features:

- Decorative, square shaped diffuser
- Ceiling and wall installation possible
- For installation in modular ceilings
- Proven solution based on Compact LED



IP40/IP20 IK07 |, ||





# **Solpact LED**

IP40/IP20 IK07 |, ||

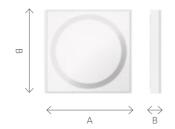
Light source:	LED module
Nominal power range [W]:	24, 42, 60
Luminous flux range [lm]:	2300, 2500, 3750, 4050, 5300, 6000
Colour temperature [K]:	3000, 4000
Mounting version:	recessed

Material of the body:	ABS
Colour of the body:	white
Diffuser material:	РММА
Diffuser type:	OPAL
Dimensions A/B/C [mm]:	595/595/87

#### Features:

- Decorative, round shaped diffuser
- Ceiling and wall installation possible
- For installation in modular ceilings
- Proven solution based on Compact LED

Material of the body:	ABS
Colour of the body:	white
Diffuser material:	РММА
Diffuser type:	OPAL
Dimensions A/B/C [mm]:	595/595/87



# **Lungo LED**

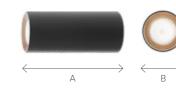
Light source:	LED module
Nominal power range [W]:	10
Luminous flux range [lm]:	825, 860
Colour temperature [K]:	3000, 4000
Mounting version:	surface, suspended

Material of the body:	aluminium
Colour of the body:	white, black and gold
Diffuser material:	РММА
Diffuser type:	PRM
Dimensions A/B [mm]:	145/Ø60, 250/Ø60,

max. 95 lm/W

IP65 IK10 |

- Elegant, modern, minimalist design
- Solid aluminium powder-coated body
- Non-standard colours
- Power cord in various colours
- Decorative style
- Compact dimensions







# Piatto LED 610

max. 76 lm/W IP20 |

# Piatto LED 340

Light source:	LED module
Nominal power range [W]:	28 - 45
Luminous flux range [lm]:	2050 - 3200
Colour temperature [K]:	3000, 4000
Mounting version:	surface, suspended

Material of the body:	powder coated aluminium
Colour of the body:	white-gold, black-silver, black-gold
Diffuser material:	HIPS, PMMA
Diffuser type:	OPAL
Dimensions A/B [mm]:	ø610/150, ø610/150

Nominal power range [W]:

Luminous flux range [lm]:

Colour temperature [K]:

Mounting version:

LED module

520, 560


3000, 4000

suspended

Material of the body:	powder coated aluminium
Colour of the body:	white-gold, black-silver, black-gold
Diffuser material:	PC
Diffuser type:	OPAL
Dimensions A/B [mm]:	ø340/280

# Features:

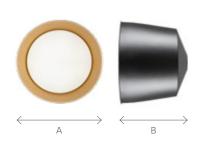
- Elegant
- Decorative style
- Minimalist design
- fashionable color schemes



#### Features:

Light source:

- Elegant
- Decorative style
- Minimalist design
- fashionable color schemes



max. 60 lm/W IP20 |



# **Elegante LED System**


max. 86 lm/W IP44/IP20 IP44/IP40 |


Light source:	LED module
Nominal power range [W]:	8 - 30
Luminous flux range [lm]:	700 - 2400
Colour temperature [K]:	3000, 4000
Mounting version:	recessed

Material of the body:	aluminium
Colour of the body:	silver
Diffuser material:	PC
Diffuser type:	OPAL
Dimensions:	562/90/65, 1123/90/65 575/52/66, 1136/52/66

#### Features:

- Frameless design
- X, T, L connectors
- Solid, aluminium body
- To be connected in lines without diffuser joints (max. 25 m long)





Aplication of Elegante LED System id Decora S.A. conference room





**Arto 2 LED** 

max. 110 lm/W IP20 |

Terra 2 LED

—— Available multi version with adjustable power and flux settings

Light source:	LED module
Nominal power range [W]:	21 - 53
Luminous flux range [lm]:	2070 - 5270
Colour temperature [K]:	3000, 4000
Mounting version:	surface, recessed

Material of the body:	powder coated steel
Colour of the body:	white
Diffuser material:	PS
Diffuser type:	OPAL
Dimensions A/B/C [mm]:	592/592/45

Enati	Iroc.	

- Unique design
- Interesting lighting effect
- Solid steel body
- Universal shape of case for modular ceilings and surface montage

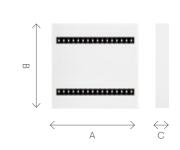
$\uparrow$				
Φ.				
	$\leftarrow$	А	$\longrightarrow$	$\overset{C}{\longleftrightarrow}$

Light source:	LED module
Nominal power range [W]:	20 - 72
Luminous flux range [lm]:	1900-8100
Colour temperature [K]:	3000, 4000
Mounting version:	recessed, surface, suspended


Material of the body:	powder coated steel
Colour of the body:	black & white
Diffuser material:	n/a
Diffuser type:	n/a
Dimensions A/B/C [mm]:	595/595/32, 595/595/36, 595/595/38

#### Features:

- Solid and economical
- High ingress protection
- Glare-reducing louvre luminaires
- High uniformity of light SDCM ≤3
- Multitude of versions available in different sizes, colours and power and mounting options



max. 116 lm/W IP20 ||



# Terra 2 LED Long


—— Available version with asymmetric beam angle

Light source:	LED module
Nominal power range [W]:	20 - 72
Luminous flux range [lm]:	1900 - 8100
Colour temperature [K]:	3000, 4000
Mounting version:	surface, recessed, suspended


Material of the body:	powder coated steel
Colour of the body:	black & white
Diffuser material:	n/a
Diffuser type:	n/a
Dimensions A/B/C [mm]:	595, 1195 / 140 - 300 / 32-38

#### Features:

- Solid and economical
- High ingress protection
- Glare-reducing louvre luminaires
- High uniformity of light SDCM ≤3
- Multitude of versions available in different sizes, colours and power and mounting options




max. 116 lm/W IP20 ||



Aplication of Terra 2 LED in Lena Lighting offices.

# Office lighting





# **PURISTIC DESIGN**

The type of lighting and its area of application requires appropriate selection of parameters in the design process. When designing two seemingly different lamps with different lighting parameters and different functionalities, we had in mind their combined use in different rooms of the same building.

# One family – various parameters and dedicated applications.

Quick mounting system & excellent parameters



SQ 600 LED is a modern line of ceiling luminaires designed from scratch, recommended particularly for office spaces, spacious corridors and public utility areas. A special lens system ensures uniform lighting and even illumination of the diffuser surface. The PRM diffuser allows for reducing the glare effect. The great advantage of SQ 600 LED is its easy mounting and service. Due to the low weight and the diffuser's click-in system, the mounting of the luminaire is quick, efficient and tool-free.

**SQ 300 LED is a new line of square bulkhead luminaires, which can be used in smaller rooms and in corridors.** The plastic body ensures low weight and high impact resistance (IK08). The diffuser made of PS polystyrene provides excellent lighting properties. A special lens system ensures uniform lighting and even illumination of the diffuser surface. The SQ 300 LED luminaire is available in versions with the RCR motion sensor and DIMM DALI control.

**SQ 300/600** family





# **SQ 600 LED**

Nominal power range [W]:

Luminous flux range [lm]:

Colour temperature [K]:

ABS

PS

OPAL, PRM

592/592/44

white, black mat

Material of the body:

Colour of the body:

Diffuser material:

Dimensions A/B/C [mm]:

Diffuser type:

IP44/IP20 IP20

# **SQ 300 LED Plus**

—— Available budget version VD with sequential driver

Light source:	LED module
Nominal power range [W]:	24, 25
Luminous flux range [lm]:	2300, 2100, 2600, 2250, 2800, 2400
Colour temperature [K]:	3000, 4000
Mounting version:	surface

Material of the body:	ABS
Colour of the body:	white, black
Diffuser material:	PC
Diffuser type:	OPAL
Dimensions A/B/C [mm]:	300/300/58

max. 96 lm/W

IP54 IK08

#### Features:

Light source:

Low weight

Mounting version:

- Fast, simple mounting
- Versatility (surface-mounted version with the possibility of recessed mounting in modular ceilings)

LED module

2650 - 10900

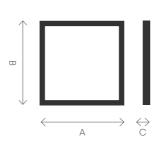
3000, 4000

surface, recessed

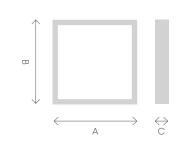
60, 73


18, 24, 29, 32, 37, 42, 45, 52,

Glare-reducing louvre luminaires



- Low weight
- Fast, simple mounting
- High impact resistance
- Very high ingress protection





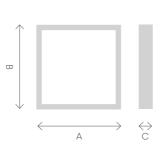
# Madera 3 LED

max. 123 lm/W IP44 IK07 |

Light source:	LED module
Nominal power range [W]:	15, 19, 21, 26, 34, 41
Luminous flux range [lm]:	1800 - 5200
Colour temperature [K]:	3000, 4000
Mounting version:	surface


Material of the body:	powder coated steel
Colour of the body:	grey, white, black
Diffuser material:	PS
Diffuser type:	PRM, OPAL
Dimensions A/B/C [mm]:	1170, 310, 480, 620/350, 310, 620, 480, 350/68

- Minimalist design
- Comfortable soft light and low glare
- Available in several colours
- Multitude of versions available in different sizes & colours
- High uniformity of light SDCM ≤3





Aplication of Madera 3 LED in Pharma Consulting company reception.





# **Compact LED Evo**

IK07 |, || IP20 IP20 IP20

Light source:	LED module
Nominal power range [W]:	24, 32, 42, 52, 60
Luminous flux range [lm]:	2750 - 8100
Colour temperature [K]:	3000, 4000
Mounting version:	recessed

Material of the body:	ABS
Colour of the body:	white
Diffuser material:	PC
Diffuser type:	OPAL, PRM
Dimensions A/B/C [mm]:	595/595/71

# Features:

- Compact, classic design
- Lightweight and robust ABS body
- Diffuser: OPAL (soft light), PRM (low glare)
- Large family of products
- Low weight
- High luminous efficiency

Material of the body:	ABS
Colour of the body:	white
Diffuser material:	PC
Diffuser type:	OPAL, PRM
Dimensions A/B/C [mm]:	595/595/71

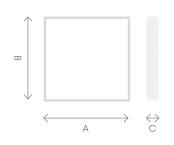
# **Compact LED Evo**

Light source:	LED module
Nominal power range [W]:	24, 32, 42, 52, 60
Luminous flux range [lm]:	2750 - 8100
Colour temperature [K]:	3000, 4000
Mounting version:	surface

Material of the body:	ABS
Colour of the body:	white
Diffuser material:	PC
Diffuser type:	OPAL, PRM
Dimensions A/B/C [mm]:	620/620/66

#### Features:

- Compact, classic design
- Lightweight and robust ABS body
- Diffuser: OPAL (soft light), PRM (low glare)
- Large family of products
- High uniformity of light SDCM ≤3
- Low weight



IK07 |, ||





# Compact LED Evo 1200


max. IP65 131 lm/W IP20 IK07 |, ||

Light source:	LED module
Nominal power range [W]:	25 - 58
Luminous flux range [lm]:	2900 - 7000
Colour temperature [K]:	3000, 4000
Mounting version:	surface, recessed in modular ceiling

Material of the body:	ABS
Colour of the body:	white
Diffuser material:	PS, PC
Diffuser type:	OPAL, nPRM
Dimensions A/B/C [mm]:	1195/250/66

#### Features:

- Compact, classic design
- Lightweight and robust ABS body
- Diffuser: OPAL (soft light), PRM (low glare)
- Large family of products
- High uniformity of light SDCM ≤3
- Low weight



# **Compact Solid LED**

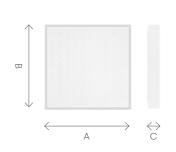
Light source:	LED module
Nominal power range [W]:	24, 32, 42, 52, 60
Luminous flux range [lm]:	2950 - 8100
Colour temperature [K]:	3000, 4000
Mounting version:	surface

Material of the body:	ABS, powder coated steel sheet
Colour of the body:	white
Diffuser material:	PC
Diffuser type:	PRM, OPAL
Dimensions A/B/C [mm]:	620/620/71

max. 142 lm/W

#### Features:

- Compact, classic design
- Robust metal body
- High luminous efficiency
- Diffuser: OPAL (soft light), PRM (low glare)



IP20 |K07 |, ||





# **Compact LED Evo**

LED module

24, 32, 42, 52

2750 - 6550

3000, 4000

suspended

max. 142 lm/W IP20 IK07 |, ||

Material of the body:	ABS
Colour of the body:	white
Diffuser material:	PC
Diffuser type:	OPAL, PRM
Dimensions A/B/C [mm]:	620/620/69

#### Features:

Light source:

Nominal power range [W]:

Luminous flux range [lm]:

Colour temperature [K]:

Mounting version:

- Compact, classic design
- Durable, plastic body
- Diffuser: OPAL (soft light), PRM (low glare)
- Suspenions included
- Low weight
- High luminous efficiency

$\uparrow$		
₪		

# **Compact LED Evo 1200**


Light source:	LED module
Nominal power range [W]:	25, 32, 44, 50
Luminous flux range [lm]:	3850, 3550, 3150, 2900, 5150, 4750, 5950, 5450
Colour temperature [K]:	3000, 4000
Mounting version:	suspended

Material of the body:	ABS
Colour of the body:	white
Diffuser material:	PS
Diffuser type:	OPAL, nPRM
Dimensions A/B/C [mm]:	1195/250/69

max. 117 lm/W

IP20 IK07 |, ||

- Compact, classic design
- Durable, plastic body
- Diffuser: OPAL (soft light) and nPRM (low glare)
- High uniformity of light SDCM ≤3
- Low weight
- High luminous efficiency







# **Madera Altus LED Evo**

max. 101 lm/W IP20 IK07 |

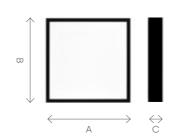
Light source:	LED module
Nominal power range [W]:	50, 88
Luminous flux range [lm]:	4650-8700
Colour temperature [K]:	3000, 4000
Mounting version:	suspended

Material of the body:	aluminium, powder coated steel
Colour of the body:	white, grey, black
Diffuser material:	РММА
Diffuser type:	OPAL
Dimensions A/B/C [mm]:	900/900/120

# Features:

- Large-size (900x900 mm)
- High energy efficiency
- Solid steel body
- Available in three colours: black, grey and white

Material of the body:	aluminium, powder coated steel
Colour of the body:	white, grey, black
Diffuser material:	PMMA
Diffuser type:	OPAL
Dimensions A/B/C [mm]:	900/900/120



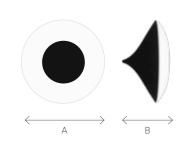
# Capella LED Plus

Light source:	LED module
Nominal power range [W]:	11, 15, 26
Luminous flux range [lm]:	950-2450
Colour temperature [K]:	3000, 4000
Mounting version:	suspended

Material of the body:	ABS
Colour of the body:	white, red, black mat
Diffuser material:	PC
Diffuser type:	OPAL
Dimensions A/B [mm]:	ø320/177

max. 103 lm/W IP65 IP54 IP20

- High impact resistance
- Very high ingress protection
- High aesthetic value
- Branded components
- IoT ready







**Coria LED** 

IK07 |

**Tablo LED** 

max. 130 lm/W IP20 |

powder coated steel

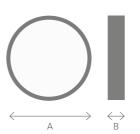
Light source:	LED module
Nominal power range [W]:	22, 30, 32, 50, 100
Luminous flux range [lm]:	1750, 1900, 2100, 2850, 3000, 4700, 5050, 10300, 11050
Colour temperature [K]:	3000, 4000
Mounting version:	recessed, surface, suspended

Material of the body:	powder coated steel
Colour of the body:	white mat, black mat
Diffuser material:	PMMA, PS
Diffuser type:	OPAL
Dimensions A/B [mm]:	ø400/65, ø400/86, ø600/86, ø900/86, ø400/70, ø440/70

#### Features:

- Classic design and elegance
- Intuitive assembly
- Robust metal body
- Multitude of versions available in different sizes and colours

Material of the body:	powder coated steel
Colour of the body:	white mat, black mat
Diffuser material:	PMMA, PS
Diffuser type:	OPAL
Dimensions A/B [mm]:	ø400/65, ø400/86, ø600/86, ø900/86, ø400/70, ø440/70




Light source:	LED module
Nominal power range [W]:	35 - 70
Luminous flux range [lm]:	4300-10050
Colour temperature [K]:	3000, 4000
Mounting version:	recessed

Colour of the body:	white
Diffuser material:	n/a
Diffuser type:	n/a
Dimensions A/B/C [mm]:	1435/85/60

Material of the body:

- Asymmetrical light distribution
- Robust metal body
- Uniform illumination of objects without light reflections
- Dedicated mostly for schools, universities, museums and art galleries.



# - Coria LED





Aplication of Coria LED - conference room in CMA Borzęcin Duży.





Tablo LED

Light source:

Nominal power range [W]: 35 - 70

Luminous flux range [lm]: 4300-10050

Colour temperature [K]: 3000, 4000

Mounting version: suspended, surface

Material of the body:	powder coated steel
Colour of the body:	white
Diffuser material:	n/a
Diffuser type:	n/a
Dimensions A/B/C [mm]:	1435/85/60

# Features:

- Asymmetrical light distribution
- Robust metal body
- Uniform illumination of objects without light reflections
- Dedicated mostly for schools, universities, museums and art galleries.



**Doblo LED** 

Light source:	LED module
Nominal power range [W]:	36, 50
Luminous flux range [lm]:	3550, 3850, 4950, 5350
Colour temperature [K]:	3000, 4000
Mounting version:	suspended

Material of the body:	powder coated steel
Colour of the body:	white, grey
Diffuser material:	PS
Diffuser type:	OPAL
Dimensions A/B/C [mm]:	1180/200/52

max. 101 lm/W

IP20 IK07

- Elegant design
- Solid steel powder-coated body
- Indirect light, decorative effect
- Aesthetic hanging system included
- High availability of this design
- Direct and indirect light







# **Indo PLX LED Evo**

—— Available standard version and version with perforated diffuser

Light source:	LED module	Material of the body:	powder coated steel
Nominal power range [W]:	34	Colour of the body:	white
Luminous flux range [lm]:	3450, 3700	Diffuser material:	PMMA
Colour temperature [K]:	3000, 4000	Diffuser type:	OPAL
Mounting version:	recessed	Dimensions A/B/C [mm]:	595/595/106

#### Features:

- Unconventional design
- Solid steel powder-coated body
- Comfortable indirect light
- Creates a relaxing atmosphere
- No glare effect

$\uparrow$		
Φ.		

max. 100 lm/W

IP20 IK07 |

# **Plano LED Evo**

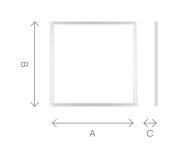
Light source:	LED module
Nominal power range [W]:	54, 36, 30, 37, 44
Luminous flux range [lm]:	5700, 4000, 3000, 3700, 3200, 3600, 4400, 4800
Colour temperature [K]:	3000, 4000
Mounting version:	recessed, surface

Material of the body:	aluminium
Colour of the body:	white
Diffuser material:	PS
Diffuser type:	OPAL, PRM
Dimensions A/B/C [mm]:	595/595/9, 620/620/9, 1195/295/9

max. 110 lm/W

#### Features:

- Elegant, simple design
- Low slim profile
- Low weight
- Rectangular and square versions
- UGR<19 versions



IP40/ IP20 IK07 |





# **Vespo LED**

max. 143 lm/W IP44 IK07 1, 11

Light source:	LED module
Nominal power range [W]:	17, 27, 28, 34, 48, 50, 71
Luminous flux range [lm]:	2100 - 9800
Colour temperature [K]:	3000, 4000
Mounting version:	surface

Material of the body:	powder coated steel
Colour of the body:	white
Diffuser material:	PC
Diffuser type:	PRM MAT, PRM
Dimensions A/B/C [mm]:	601/124/60, 1161/124/60, 1441/124/60

# Features:

- High ingress protection
- 3 lengths, solid steel body
- Impact resistant diffuser
- Branded components
- Polish manufacturer availability of spare parts

Material of the body:	powder coated steel
Colour of the body:	white
Diffuser material:	PC
Diffuser type:	PRM MAT, PRM
Dimensions A/B/C [mm]:	601/124/60, 1161/124/60, 1441/124/60

# **Vector 3 LED**

—— Available Multi version with adjustable power and flux settings, and budget version VD with sequential driver

Light source:	LED module
Nominal power range [W]:	16, 24, 32, 40, 48, 60
Luminous flux range [lm]:	1950 - 6900
Colour temperature [K]:	3000, 4000
Mounting version:	surface

Material of the body:	powder coated steel
Colour of the body:	grey
Diffuser material:	PC
Diffuser type:	MAT
Dimensions A/B/C [mm]:	601/124/60, 1161/124/60, 1441/124/60

max. 118 lm/W

IP40 IK07

- Traditional design
- High uniformity of light SDCM ≤3
- Matte, evenly illuminated diffuser provides soft light
- 3 lengths, solid steel body
- IP40 ingress protection
- Polish manufacturer availability of spare parts



# Investment

lighting

**Downlights** 





# **AND ROUND**

RQ 160/100 and SQ 160/ 100 are energy-saving downlight luminaires with excellent lighting parameters. Modern design, small dimensions and low weight allow them to be used and create comfortable atmosphere in any office space, in representative and spacious corridors, as well as in small rooms

# One family - two versions of mounting: surface and recessed.

The classic shape and compact size





RQ 160/100 and SQ 160/ 100 are a new line energy-saving downlight luminaires, introducing modern solutions that ensure excellent lighting parameters. Their Polish origin is a guarantee of quality.

The classic shape and compact size allow it to be used in various types of rooms, with different purpose and level of representativeness. Downlight luminaires are available in three variants: with a matt, prismatic and opal diffuser. It allows for choosing the appropriate light distribution angle, and thus for obtaining the appropriate amount of light on a given surface.

Modern design, small dimensions and low weight allow them to be used and create comfortable atmosphere in any office space, in representative and spacious corridors, as well as in small rooms.

**SQ, RQ 100/160** family

Investment lighting / downlights — Investment lighting / downlights —





# **SQ 160 LED Plus**

max. 117 lm/W IP33 IK08 |, |

Ι,	П	
----	---	--

SQ 160 LED Plus
-----------------

max.	IP44	IK08	1.11
132 lm/W	IP20	INUO	1,11

Light source:	LED module	
Nominal power range [W]:	17	
Luminous flux range [lm]:	1800, 2200, 2050, 1700, 2100, 1900	
Colour temperature [K]:	3000, 4000	
Mounting version:	surface	


Material of the body:	ABS
Colour of the body:	white, black mat
Diffuser material:	PC
Diffuser type:	MAT, PRM, OPAL
Dimensions A/B/C [mm]:	162/162/86

Light source:	LED module
Nominal power range [W]:	17, 21
Luminous flux range [lm]:	1700 - 2900
Colour temperature [K]:	3000, 4000
Mounting version:	recessed

Material of the body:	ABS
Colour of the body:	white
Diffuser material:	PC
Diffuser type:	MAT, PRM, OPAL
Dimensions A/B/C [mm]:	158/158/78

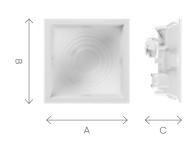
#### Features:

- Low weight
- 3 types of diffuser with different optics
- Polish product
- Homogeneous body (without additional surface-mounted boxes)



# Features:

- Low weight
- Clip for ergonomic assembly
- Polish product
- Increased ingress protection
- 3 types of diffuser with different optics







# **RQ 160 LED Plus**


max. 117 lm/W IP33 IK08 ||

Light source:	LED module	Material of the body:	ABS
Nominal power range [W]:	17	Colour of the body:	white
Luminous flux range [lm]:	1800, 2200, 2050, 1700, 2100, 1900	Diffuser material:	PC
Colour temperature [K]:	3000, 4000	Diffuser type:	MAT, PRM, OPAL
Mounting version:	surface	Dimensions A/B [mm]:	ø166/86

#### Features:

- Low weight
- Homogeneous body (without additional surface-mounted boxes)
- Polish product
- 3 types of diffuser with different optics

Material of the body:	ABS
Colour of the body:	white
Diffuser material:	PC
Diffuser type:	MAT, PRM, OPAL
Dimensions A/B [mm]:	ø166/86



# **RQ 160 LED Plus**

Light source:	LED module
Nominal power range [W]:	17, 21
Luminous flux range [lm]:	1700 - 2900
Colour temperature [K]:	3000, 4000
Mounting version:	recessed

Material of the body:	ABS
Colour of the body:	white
Diffuser material:	PC
Diffuser type:	MAT, PRM, OPAL
Dimensions A/B [mm]:	ø162/70


max. 95 lm/W

#### Features:

- Low weight
- Clip for ergonomic assembly
- Polish product
- 3 types of diffuser with different optics



IP44/20 IK10 |





# **SQ 100 LED Plus**

max. 102 lm/W IP33 IK08 ||

Light source:	LED module	Material of the body:	ABS
Nominal power range [W]:	6	Colour of the body:	white
Luminous flux range [lm]:	630, 590	Diffuser material:	PC
Colour temperature [K]:	3000, 4000	Diffuser type:	MAT
Mounting version:	surface	Dimensions A/B/C [mm]:	108/108/85

#### Features:

- Low weight
- Homogeneous body (without additional surface-mounted boxes)
- Polish product
- Compact, classic design

Material of the body:	ABS
Colour of the body:	white
Diffuser material:	PC
Diffuser type:	MAT
Dimensions A/B/C [mm]:	108/108/85

# **SQ 100 LED Plus**

Light source:	LED module
Nominal power range [W]:	6
Luminous flux range [lm]:	590, 630
Colour temperature [K]:	3000, 4000
Mounting version:	recessed

Material of the body:	ABS
Colour of the body:	white
Diffuser material:	PC
Diffuser type:	MAT
Dimensions A/B/C [mm]:	102/102/75

max. 102 lm/W

IP20

IK08

#### Features:

- Low weight
- Clip for ergonomic assembly
- Polish product
- Increased ingress protection
- Compact, classic design

BD	1
$\overset{\textstyle \longleftarrow}{\longleftarrow}$	$\stackrel{C}{\longleftrightarrow}$




# **RQ 100 LED Plus**


max. IP44 102 lm/W IP20 IK08 ||

Light source:	LED module
Nominal power range [W]:	6
Luminous flux range [lm]:	630, 590
Colour temperature [K]:	3000, 4000
Mounting version:	recessed

Material of the body:	ABS
Colour of the body:	white
Diffuser material:	PC
Diffuser type:	MAT
Dimensions A/B [mm]:	ø102/75

- Low weight
- Clip for ergonomic assembly
- Polish product
- 3 types of diffuser with different optics
- Compact, classic design





Aplication of RQ 160 LED in corridor.

**Investment** lighting / downlights **Investment** lighting / downlights —





# **Swing LED Evo**

Nominal power range [W]:

Luminous flux range [lm]:

Colour temperature [K]:

Mounting version:

P40/IP20

Material of the body:	ABS
Colour of the body:	white
Diffuser material:	PC
Diffuser type:	PRM

Dimensions A/B [mm]:

ø178/163

### Features:

Light source:

- Unconventional design
- Modern, elegant design
- Frameless design
- Wide range of light distibution: 65°, 25°, 59°/92°

LED module

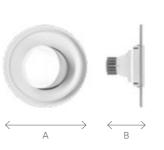
850 - 3000

3000, 4000

recessed

8, 12, 17, 21, 25, 29

- Light vertical adjustment up to 30°
- Light horizontal adjustment up to 355°



# **DL 220 LED Evo**


Light source:	LED module
Nominal power range [W]:	10, 15, 21, 28
Luminous flux range [lm]:	1350-3450
Colour temperature [K]:	3000, 4000
Mounting version:	recessed

Material of the body:	ABS
Colour of the body:	white
Diffuser material:	PC
Diffuser type:	PRM MAT, PRM
Dimensions A/B [mm]:	Ø220/68

max. 130 lm/W

### Features:

- High luminous efficiency
- Very high ingress protection
- Prismatic or matt-prismatic diffuser
- Easy assembly
- High impact resistance
- Low weight



IP65/IP40 IK08 |,||





# **DLN 220 LED Evo**


max. 122 lm/W IP65 IK08 |

Light source:	LED module	Mat
Nominal power range [W]:	10, 15, 21, 28	Cold
Luminous flux range [lm]:	1450-3450	Diffe
Colour temperature [K]:	3000, 4000	Diffe
Mounting version:	surface	Dim

Material of the body:	powder coated steel + ABS
Colour of the body:	grey, black
Diffuser material:	PC
Diffuser type:	PRM MAT, PRM
Dimensions A/B [mm]:	ø220/140

# Features:

- Robust metal body
- High impact resistance
- Very high ingress protection
- Polish product



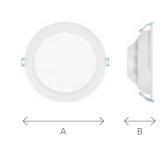
# **Nectra LED Plus**

Light source:	LED module
Nominal power range [W]:	5 - 25
Luminous flux range [lm]:	500 - 3450
Colour temperature [K]:	3000, 4000
Mounting version:	recessed

Material of the body:	PC, aluminium
Colour of the body:	white, black
Diffuser material:	РММА
Diffuser type:	OPAL
Dimensions A/B [mm]:	ø121/67. ø170/69. ø222/70

### Features:

- Increased ingress protection
- Easy assembly
- Low weight
- Branded components with external power supply
- Large modification possibilities to adapt to the needs




max. 126 lm/W IP44 IK08 |,||

# Investment

lighting

Bulkheads



# New definition of standard bulkhead

Dione LED it is a product that meets the highest standards possible – impeccable aesthetics, excellent lighting parameters, subtle profile, solid and durable materials, very high tightness. Plus a number of innovative functional solutions enabling much faster mounting. These are the aspects that give Dione LED a competitive advantage.

This lamp also comes in a version with asymmetrical distribution. Dione Plus LED Asymmetric will prove great in places where it is important to partly illuminate the surface, e.g. passageways, stairs, setbacks, other environmental details, whose visibility is important for the purpose of safety or design.

Asymmetrical distribution allows to illuminate a given area. In addition, it offers unlimited possibilities to create room ambience, while maintaining perfect lighting parameters.





**○**↑ Dione LED Plus

High luminous efficiency & highest quality

02 Dione LED Plus Multi

Adjustable power and luminous flux settings

O3 Dione LED Plus Asymmetric

Possibilities to create room ambience

04 Dione LED Plus Asymmetric Multi

Adjust power and luminous flux

05 Dione LED

Novelty standars & great value from money

P65

Mpact protecion class

# Quick mounting thanks to the functional construction and diffuser suspension system

Dione LED family



# **Faster mounting of Dione**

compared to a traditional bulkhead

The Dione line of luminaires incorporates the combination of high-quality components and guarantees compliance with all electrical and lighting standards. It is characterised by a high luminous flux, which enables installing a relatively smaller number of luminaires in a room, ensuring the required proper level of lighting.

And the installation and service process itself is fast and efficient thanks to numerous improvements. This is made possible, among other things, by features such as the diffuser suspension system, the quick-connect coupling and the "click in" system for clicking on the diffuser.

This allows the investor to save money during the investment – when purchasing the luminaires and during their use. Dione LED is a new generation luminaire.



# Integrated LED panel

The solution ensures safety of the lighting module, eliminating the exposure of LEDs to their accidental damage.



# **Quick connector**

Facilitates the assembly process, no additional tools are needed.

Durable hinge allows to hang the diffuser with the LED module.



# High quality driver

Regardless of the product line, the drivers used are characterised by the highest quality and technical parameters.



# Easy access to the connector

It helps connect the luminaire with basic tools. Smart locations of cable lead-ins.







# **Dione LED Plus**


—— Available standard version Dione LED

Light source:	LED module
Nominal power range [W]:	13 - 30
Luminous flux range [lm]:	1350 - 3700
Colour temperature [K]:	3000, 4000
Mounting version:	surface

Material of the body:	ABS
Colour of the body:	white
Diffuser material:	PC
Diffuser type:	OPAL
Dimensions A/B [mm]:	ø340/115

### Features:

- Highest impact resistance
- Very high ingress protection
- High luminous efficiency
- Branded components



max. 106 lm/W IP65 IK10 |,||

# **Dione LED Plus Multi**

Light source:	LED module
Nominal power range [W]:	15 - 26
Luminous flux range [lm]:	1650 - 2650
Colour temperature [K]:	3000, 4000
Mounting version:	surface

Material of the body:	ABS
Colour of the body:	white
Diffuser material:	PC
Diffuser type:	OPAL
Dimensions A/B [mm]:	ø340/115

### Features:

- Highest impact resistance
- Very high ingress protection
- High luminous efficiency
- Branded components
- Power and luminous flux can be adjusted
- Save stock space



max. 107 lm/W IP65 IK10 |



# **Dione LED Plus Asymmetric**

—— Available multi version with adjustable power and flux settings

21, 32

LED module

3000, 4000

surface,

2150, 2300, 3000, 3200

Material of the body:	ABS
Colour of the body:	white
Diffuser material:	PC
Diffuser type:	OPAL
Dimensions A/B [mm]:	ø340/115

max. 105 lm/W

### Features:

Light source:


Nominal power range [W]:

Luminous flux range [lm]:


Colour temperature [K]:

Mounting version:


- Highest impact resistance
- Very high ingress protection
- High luminous efficiency
- Branded components
- Asymmetrical distribution



IP65 IK10



Aplication of Dione LED family in office corridor.



# FOR YOU?

Capella LED is an ideal choice even for the most demanding and representative investments. Design engineers from the Lena Lighting Development Department have created a lamp which can perform the most sophisticated functions. The design allows you to integrate it with the drivers of various suppliers and adjust them to future technological solutions.

# Discover dozens of possibilities with smart lamps IoT ready.

You decide what you need



Thanks to the possibility of controlling it, equipping its luminaires with devices which are components of other systems as well as a very wide range of design, this luminaire provides unlimited options for designers and architects. Capella LED is an ideal choice even for the most demanding and representative investments.

Designers of the Capella LED lamp predicted solutions which are currently not available on the market and which are at the stage of designing. The design allows you to integrate it with the drivers of various suppliers and adjust them to future technological solutions.

The multitude of versions and functionalities of this lamp implies a variety of applications—from passageways, lobbies, public spaces, through restaurants, reception areas, hotels, gyms, offices, sales points, apartments, to residences.

# Capella LED family





# Capella LED Plus

—— Available budget version Capella LED

Light source:	LED module	Material of the body:
Nominal power range [W]:	11, 15, 26	Colour of the body:
Luminous flux range [lm]:	950 - 2450	Diffuser material:
Colour temperature [K]:	3000, 4000	Diffuser type:


surface

Material of the body:	ABS
Colour of the body:	white
Diffuser material:	PC
Diffuser type:	OPAL
Dimensions A/B [mm]:	ø320/105, ø340/105

### Features:

Mounting version:

- Impact resistance up to IK07
- Very high ingress protection
- High aesthetic value
- Branded components



IP65

105 lm/W IP54

IK07

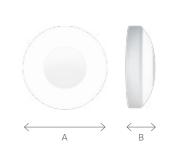
# Capella LED Plus IoT

Light source:	LED module
Nominal power range [W]:	11, 15, 26
Luminous flux range [lm]:	950, 1020, 1400, 1500, 2450
Colour temperature [K]:	3000, 4000
Mounting version:	surface

Material of the body:	ABS
Colour of the body:	white
Diffuser material:	PC
Diffuser type:	OPAL
Dimensions A/B [mm]:	ø320/105, ø340/105

### Features:

- Impact resistance up to IK07
- Very high ingress protection
- High aesthetic value
- Adapted for integration with additional IoT controllers



IK07 IK06

max. 94 lm/W IP54





# **Proxima LED Evo Plus**

—— Available standard version Proxima LED

Light source:	LED module
Nominal power range [W]:	15, 21, 22, 28, 36
Luminous flux range [lm]:	1450 - 3950
Colour temperature [K]:	3000, 4000
Mounting version:	surface

Material of the body:	PP, PP+T
Colour of the body:	white
Diffuser material:	PC
Diffuser type:	OPAL
Dimensions A/B [mm]:	ø390/110

### Features:

- High luminous efficacy
- Indirect light effect
- Large in size
- Highest impact resistance
- Very high ingress protection
- Branded components

Material of the body:	PP, PP+T
Colour of the body:	white
Diffuser material:	PC
Diffuser type:	OPAL
Dimensions A/B [mm]:	ø390/110

max. 107 lm/W IP65/IP54 IK10 |

# Camea LED Evo 2

----- Available version Camea LED LC

Light source:	LED module	Ma
Nominal power range [W]:	18	Col
Luminous flux range [lm]:	1700	Diff
Colour temperature [K]:	4000	Diff
Mounting version:	surface	Dim


Material of the body:	PP
Colour of the body:	white, ring: silver, satin, gold colour
Diffuser material:	PC
Diffuser type:	OPAL
Dimensions A/B [mm]:	ø300/90

max. 90 lm/W

IP44 IK10 ||

### Features:

- Classic of the genre
- High ingress protection
- Easy assembly
- Ring in several colors
- Good value for money
- High impact resistance







# **Camea Pro LED Evo**

max. 99 lm/W IP44 IK10 ||

Light source:	LED module	Material of the body:	PP
Nominal power range [W]:	10, 11, 20	Colour of the body:	white
Luminous flux range [lm]:	1000 - 1900	Diffuser material:	PC
Colour temperature [K]:	3000, 4000	Diffuser type:	OPAL
Mounting version:	surface	Dimensions A/B [mm]:	ø300/90

### Features:

- Classic of the genre
- Anti-theft protection
- High ingress protection
- Easy assembly
- Ring in several colors
- High impact resistance

Material of the body:	PP
Colour of the body:	white
Diffuser material:	PC
Diffuser type:	OPAL
Dimensions A/B [mm]:	ø300/90



# **Phobos LED**

Light source:	LED module
Nominal power range [W]:	28 - 60
Luminous flux range [lm]:	3250 - 7400
Colour temperature [K]:	3000, 4000
Mounting version:	surface

Material of the body:	powder coated steel
Colour of the body:	white,
Diffuser material:	PMMA, PS
Diffuser type:	OPAL,
Dimensions A/B [mm]:	ø500/110

### Features:

- Eye-catching
- High luminous efficiency
- Easy assembly
- Large diameter of the diffuser
- Uniform light distribution



max. 122 lm/W IP20 IK08 |





# **Gamma LED**

max. 89 lm/W IP54 IK10 ||

Light source:	LED module	Material of the body:
Nominal power range [W]:	12, 14	Colour of the body:
Luminous flux range [lm]:	950, 1600	Diffuser material:
Colour temperature [K]:	4000	Diffuser type:
Mounting version:	surface	Dimensions A/B [mm]:

Material of the body:	PP
Colour of the body:	white
Diffuser material:	PC
Diffuser type:	OPAL
Dimensions A/B [mm]:	ø280/72

# Features:

- Low weight
- Fast, simple mounting
- Highest impact resistance
- Very high ingress protection

Δ	$\rightarrow$	$\stackrel{\displaystyle\longleftrightarrow}{\longrightarrow}$

# **Gamma LED Basic**

Light source:	LED module
Nominal power range [W]:	8, 10, 13
Luminous flux range [lm]:	800, 980, 1500
Colour temperature [K]:	3000, 4000
Mounting version:	surface

Material of the body:	РР
Colour of the body:	white
Diffuser material:	PC
Diffuser type:	OPAL
Dimensions A/B [mm]:	ø220/72, ø280/72

# Features:

- Low weight
- Fast, simple mounting
- Highest impact resistance
- Very high ingress protection



max. 110 lm/W IP54 IK10 ||





# **Mercury LED**

max. 94 lm/W IP54 IK10 |

1

----- Available budget version VD with sequential driver

LED module

12, 20, 26

3000, 4000

surface

3100,

1400, 1500, 2200, 2350, 2850,

max.	IP40	IK02	
15 lm/W	1740	INUZ	

Light source:	LED module
Nominal power range [W]:	8
Luminous flux range [lm]:	700, 750
Colour temperature [K]:	3000, 4000
Mounting version:	surface

Material of the body:	PP
Colour of the body:	white
Diffuser material:	PC
Diffuser type:	OPAL
Dimensions A/B [mm]:	ø255/85

### Features:

Light source:

Nominal power range [W]:

Luminous flux range [lm]:

Colour temperature [K]:

Mounting version:

- High luminous efficiency
- Uniform light distribution
- Large diameter of the diffuser
- Branded components


Colour of the body:	white, black
Diffuser material:	РММА
Diffuser type:	OPAL
Dimensions A/B [mm]:	ø400/100


HIPS

Material of the body:

- Classic
- Increased ingress protection
- Decorational ring
- Small footprint
- Highest impact resistance









# **Saturn LED**

—— Available Saturn LED LC

max. 98 lm/W	IP54	IK10	1,11

Light source:	LED module
Nominal power range [W]:	9, 10, 14, 18
Luminous flux range [lm]:	800, 840, 870, 931, 1300, 1400, 1650, 1750
Colour temperature [K]:	3000, 4000
Mounting version:	surface

Material of the body:	PP
Colour of the body:	white, ring: gold, white, black, satin or silver colour
Diffuser material:	PC
Diffuser type:	OPAL
Dimensions A/B [mm]:	ø335/110

### Features:

- Classic
- Increased ingress protection
- Ring in several colors
- Many versions including anti-vandal
- Highest impact resistance
- Base and ring made of UV-resistant plastic

Material of the body:	PP
Colour of the body:	white, ring: gold, white, black, satin or silver colour
Diffuser material:	PC
Diffuser type:	OPAL
Dimensions A/B [mm]:	ø335/110

# **Coral LED Evo Plus**

----- Available standard version Coral LED Evo

Light source:	LED module	Material of the body:	PP
Nominal power range [W]:	9	Colour of the body:	whit
Luminous flux range [lm]:	740, 810	Diffuser material:	PC
Colour temperature [K]:	3000, 4000	Diffuser type:	OPA
Mounting version:	surface, recessed	Dimensions A/B [mm]:	ø260

### Features:

- Simplicity
- Ring in several colors
- Possibility of through wiring
- Suspended mounting plate for easy assembly



max. 86 lm/W

IP44 IK10 |







# **Callisto LED Evo**

LED module

960 - 1850

3000, 4000

surface

9, 15

max. 116 lm/W

IP40 IK03

7	[eo	L	Ε	

Light source:	LED module
Nominal power range [W]:	15
Luminous flux range [lm]:	1550
Colour temperature [K]:	4000
Mounting version:	surface

Material of the body:	aluminium
Colour of the body:	graphite
Diffuser material:	PC
Diffuser type:	OPAL
Dimensions A/B [mm]:	ø306/90

max. 91 lm/W

### Features:

Light source:

Nominal power range [W]:

Luminous flux range [lm]:


Colour temperature [K]:

Classic design

Mounting version:


- Unique Triplex glass diffuser
- Glass diffuser with shiny OPAL (soft light)
- Matt diffuser (soft light) finish
- Metal base
- Variety of sizes and powers

Material of the body:	Galvanized steel
Colour of the body:	grey
Diffuser material:	glass
Diffuser type:	OPAL, OPAL MAT
Dimensions A/B [mm]:	ø260/103, ø305/103, ø305/114, ø365/103, ø365/114, ø420/103, ø420/114



### Features:

- Solid and durable construction
- Solid aluminium body
- Very high ingress protection
- High uniformity of light SDCM ≤3
- Highest impact resistance



IP65 IK10 |

# **Portal** LED Basic





The bulkheads are especially dedicated to applications in residential constructions.

**Investment** lighting / bulkheads **Investment** lighting / bulkheads —





# **Portal LED Basic**

max. 73 lm/W IP54 IK08 |


Light source:	LED module
Nominal power range [W]:	6
Luminous flux range [lm]:	440
Colour temperature [K]:	4000
Mounting version:	surface

Material of the body:	PP
Colour of the body:	white
Diffuser material:	PC
Diffuser type:	OPAL
Dimensions A/B/C [mm]:	280/185/55

# Features:

- Minimalism
- Durable construction
- Options: dusk sensor, motion detector
- Easy assembly
- High ingress protection
- High impact resistance

PC
OPAL
280/185/55



# **Square LED Basic**

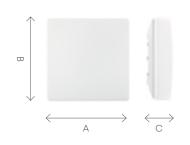
Light source:	LED module
Nominal power range [W]:	13
Luminous flux range [lm]:	1490
Colour temperature [K]:	4000
Mounting version:	surface

Material of the body:	PC
Colour of the body:	white
Diffuser material:	PC
Diffuser type:	OPAL
Dimensions A/B/C [mm]:	260/260/60

max. 89 lm/W

IP54 IK08 ||

- Classic, square design
- Diffuser: OPAL (soft light)
- Increased ingress protection
- Option: motion detector
- High impact resistance





Material of the body:

Colour of the body:

Diffuser material:

Dimensions A/B [mm]:

Diffuser type:



**Vega LED** 

Light source:

Nominal power range [W]:

Luminous flux range [lm]:

Colour temperature [K]:

max. 103 lm/W

white

glass

PRM, OPAL

ø239/95

IP44 IK08

**Point LED** 

Light source:

Nominal power range [W]: Luminous flux range [lm]: 770, 810, 850, 930 3000, 4000 Colour temperature [K]:

LED module

Mounting version:

surface

max. 116 lm/W

**Investment** lighting / bulkheads —

Material of the body: PP Colour of the body: white Diffuser material: glass Diffuser type: PRM, OPAL Dimensions A/B [mm]: ø230/90

# Features:

• Classic design

Mounting version:


- Glass diffuser
- Increased ingress protection
- Possibility of outside application IP44

LED module

880, 920

4000

surface



### Features:

- High ingress protection
- High energy efficiency
- Classic glass diffuser
- Increased impact resistance



IP44 IK07

**Investment** lighting / bulkheads **Investment** lighting / bulkheads —





**Oval LED** 

max. 83 lm/W IP65 IK10 |

Light source:	LED module
Nominal power range [W]:	2,5
Luminous flux range [lm]:	210
Colour temperature [K]:	3000, 4000
Mounting version:	surface

Material of the body:	PP
Colour of the body:	white, grey
Diffuser material:	glass
Diffuser type:	PRM
Dimensions A/B/C [mm]:	170/105/125

# Features:

- Classic design
- Glass diffuser
- Easy assembly
- Increased impact resistance
- High ingress protection
- Duct luminaire

Material of the body:	PP
Colour of the body:	white, grey
Diffuser material:	glass
Diffuser type:	PRM
Dimensions A/B/C [mm]:	170/105/125

# **Oval LED Evo**

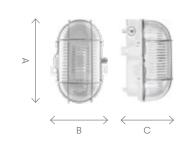
---- Available version 24V

Light source:	LED module
Nominal power range [W]:	5
Luminous flux range [lm]:	430, 470, 510, 530, 580, 620
Colour temperature [K]:	3000, 4000
Mounting version:	surface

Material of the body:	PP
Colour of the body:	white, grey
Diffuser material:	glass, PC
Diffuser type:	PRM, OPAL
Dimensions A/B/C [mm]:	170/115/105, 170/105/110

### Features:

- Classic design
- Glass diffuser
- Easy assembly
- Increased impact resistance
- Duct luminaire
- High ingress protection



max. 102 lm/W IP44 IK06 |



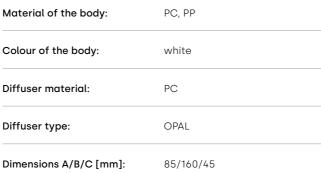
# **Oval LED Basic**


max. 82 lm/W IP44 IK10 ||

Light source:	LED module
Nominal power range [W]:	3,4
Luminous flux range [lm]:	370
Colour temperature [K]:	4000
Mounting version:	surface

Material of the body:	PC, PP
Colour of the body:	white
Diffuser material:	PC
Diffuser type:	OPAL
Dimensions A/B/C [mm]:	85/160/45

- Very durable construction
- Modern lenticular diffuser
- Easy assembly
- Duct luminaire
- High ingress protection
- Increased impact resistance








Aplication of Oval LED Basic in basement

# **Street** lighting





# Safely and always to the destination

Street and road luminaires of the Polish manufacturer Lena Lighting represent modern solutions, energy efficiency, durability and safety. They provide both effective and eyecatching lighting.

# Our luminaires are characterised by:

- Excellent quality at a competitive price
- Design developed by our own R&D department
- Top quality branded components
- Efficiency up to 160 lm/W
- Power range from 18 to 228 W
- Luminous flux range from 1900 to 27300 lm
- Very high IP66 ingress protection
- SP10kV protection as standard
- IK07-IK09 impact resistance
- Wide range of light distribution
- ULOR = 0.0%



# — **Tiara** LED family

# The newest and most flexible items in our offer of road luminaires.

max. 160 lm/W IP66 IK09 |,|

Tiara LED and Tiara LED Pro luminaires can be used on motorways, expressways as well as on national, municipal, local and residential roads. They can also be successfully used to illuminate pedestrian crossings, pavements and bicycle paths.

Tiara LED is a new generation of road luminaires. Designed from scratch, it introduces new solutions to improve light distribution and temperature balance, thus introducing new standards in road lighting. The luminaire uses directional lenticular matrices. Components of renowned manufacturers and new LED have an effect on very high luminous efficiency. The luminaire uses a solution that integrates the diffuser with the LED module.

The luminaire design allows for tool-free access to the electrical equipment compartment. The fitting has many improvements to facilitate and accelerate assembly: an independent body with an ergonomic suspension system of the light module; handle adjustable in increments: -5° to +15° (peak to pole); -15° to +5° (side to boom).

### **AVAILABLE OPTIONS:**

- Motion sensor
- Compatible with the modern CLUE CITY control system (additional NEMA and ZHAGA connectors),





**CLUE CITY compatibility** 

Tiara works with Clue City lighting control system, which provides intelligent lighting of roads and outdoor spaces.



Quick, innovative assembly

Tiara luminaire have tool-free access to the interior of the luminaire, which translates to its hassle-free maintenance.



More efficient LED

The use of even newer and more efficient LED diodes translates directly into greater energy efficiency of the lamp.



**Solid construction** 

Tiara LED luminaires are designed from the highest quality materials. They are reliable and resistant to extreme weather conditions.





# **Tiara LED Pro**

Nominal power range [W]:

Luminous flux range [lm]:

Colour temperature [K]:

Mounting version:

max. 159 lm/W IP66 IK09 |,||

Material of the body:	powder coated aluminium
Colour of the body:	grey
Diffuser material:	tempered glass, glass
Diffuser type:	transparent

Dimensions A/B/C [mm]:

### Features:

Light source:

- The luminaire is ENEC, ENEC+ and CE certified
- A very wide range of light distribution
- Very high luminous efficiency
- Tool-free access to the electrical equipment compartment

LED module


2700 - 20450

3000, 4000, 5700

side, top, on the pole

20 - 167

- Possible to connect with the modern CLUE CITY control system (additional NEMA or ZHAGA connectors)
- Long LED lifetime 100,000 h L90B10



665/122/262, 870/122/262

# **Tiara LED**

Light source:	LED module	N
Nominal power range [W]:	18 - 228	C
Luminous flux range [lm]:	1900 - 27300	D
Colour temperature [K]:	3000, 4000, 5700	D
Mounting version:	side, top, on the pole	D


Material of the body:	powder coated aluminium
Colour of the body:	grey
Diffuser material:	tempered glass, glass
Diffuser type:	transparent
Dimensions A/B/C [mm]:	665/122/262, 870/122/262

max. 128 lm/W

IP6

IK09 |,||

- The luminaire is ENEC, ENEC+ and CE certified
- A very wide range of light distribution
- Very high luminous efficiency
- Tool-free access to the electrical equipment compartment
- Possible to connect with the modern CLUE CITY control system (additional NEMA or ZHAGA connectors)
- Long LED lifetime 100,000 h L90B10







# **Corona Street LED Evo 2 Pro**

LED module

2850 - 14750

3000, 4000, 5700

side, top, on the pole

20 - 107

max. 149 lm/W IP65 IK08 **|,|**|

Material of the body:	aluminium
Colour of the body:	grey
Diffuser material:	glass
Diffuser type:	transparent

648/262/128

Dimensions A/B/C [mm]:

### Features:

Light source:

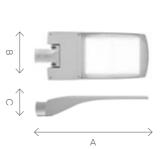
Nominal power range [W]:

Luminous flux range [lm]:

Colour temperature [K]:

Mounting version:

- High luminous efficiency
- Flexibility in the selection of power and luminous flux
- Very high ingress protection
- Very high impact resistance
- Solid body made of die-cast aluminium
- Long LED lifetime 100,000 h L90B10



# **Corona Street LED Evo 2**

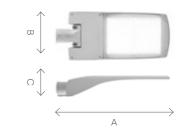
Light source:	LED module
Nominal power range [W]:	18 - 155
Luminous flux range [lm]:	2200 - 18550
Colour temperature [K]:	3000, 4000, 5700
Mounting version:	side, top, on the pole

Material of the body:	aluminium
Colour of the body:	grey
Diffuser material:	glass
Diffuser type:	transparent
Dimensions A/B/C [mm]:	648/262/128

max. 136 lm/W

IP65 IK08 |,||

- High luminous efficiency
- Flexibility in the selection of power and luminous flux
- Very high ingress protection
- Very high impact resistance
- Solid body made of die-cast aluminium
- Long LED lifetime 100,000 h L90B10





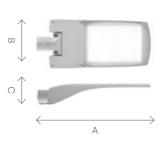
# **Corona Street LED Evo**


max. 150 lm/W IP66 IK08 |,||

Light source:	LED module
Nominal power range [W]:	30 - 100
Luminous flux range [lm]:	3850 - 13250
Colour temperature [K]:	3000, 4000, 5700
Mounting version:	side, top, on the pole

Material of the body:	aluminium
Colour of the body:	grey
Diffuser material:	glass
Diffuser type:	transparent
Dimensions A/B/C [mm]:	648/262/128

- Very high ingress protection
- Very high impact resistance
- Solid body made of die-cast aluminium
- The luminaire is ENEC and CE certified





Aplication of Corona Street LED Evo 2 in Środa Wielkopolska.

# **Astra** LED family

# Modern and economical street-parking lamps

max. 153 lm/W IP66 IK09 |, ||

# Astra LED is a road lamp with high luminous efficiency and a modern and energy-saving, integrated LED light module.

Thanks to the use of a tight quick connector and a power cable connected to the lamp, it allows for quick installation. Recommended for use in open areas to illuminate: streets, local roads, bicycle paths, alleys, sidewalks, parking lots and squares.

IP66 ingress protection class and IK08 impact-rating features make this fitting extremely tight and shock-resistant (vandal-resistant).

Integrated, step-regulated grip allows to set the fitting by 5 degrees in the range of -5 $^{\circ}$  to +15 $^{\circ}$  (peak to pole); -5 $^{\circ}$  to +15 $^{\circ}$  (side to boom).

### **AVAILABLE OPTIONS:**

- Motion sensor
- Mounting bracket with a 76 mm diameter.
- 12-24V version dedicated to power supply from photovoltaic panels of wind turbines or other sources with an output voltage of 12-24V DC





# Quick assembly

Thanks to the use of a tight quick connector and a power cable connected to the lamp, it allows for quick installation.



# **Self-cleaning**

The self-cleaning, uniform body made of polypropylene (PP) with fibreglass (GF)



**Efficient lens matrix** 

Astra uses directional lenticular matrices made of PMMA or PC, thanks to which it is possible to obtain a great light distribution.



Easy beam angle adjustment

Integrated, step-regulated grip allows to set the fitting by 5° in the range of: -5° to +15° (peak to pole), -5° to +15° (side to boom).





# **Astra LED**

Available basic version and budget version VD with sequential driver

Light source:	LED module
Nominal power range [W]:	17, 37, 52, 53, 68, 69, 98
Luminous flux range [lm]:	2100 - 12800
Colour temperature [K]:	3000, 4000, 5700
Mounting version:	side, top, on the pole

Material of the body:	PP+FG
Colour of the body:	grey
Diffuser material:	PC
Diffuser type:	matrix led, transparent
Dimensions A/B/C [mm]:	640/233/113

# Features:

- Compact dimensions
- SP10kV surge protection as standard
- H07RN-F cable, 0.7 m long
- IP66 quick connector
- Energy saving

Material of the body:	PP+FG
Colour of the body:	grey
Diffuser material:	PC
Diffuser type:	matrix led, transparent
Dimensions A/B/C [mm]:	640/233/113

max. 153 lm/W IP66 IK08 |,||

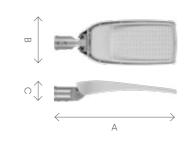
# Astra LED 12-24V

Light source:	LED module
Nominal power range [W]:	9 - 29
Luminous flux range [lm]:	1350, 1450, 2750, 2900, 4000, 4300, 5700
Colour temperature [K]:	3000, 4000
Mounting version:	side, top, on the pole

Material of the body:	PP+FG
Colour of the body:	grey
Diffuser material:	PC
Diffuser type:	matrix led, transparent
Dimensions A/B/C [mm]:	640/233/113

### Features:

- Compact dimensions
- Protection class III
- H07RN-F cable, 0.2 m long
- IP66 quick connector



max. 151 lm/W IP66 IK08 |||





**Mitra LED** max. 140 lm/W IP66 IK07 |, ||

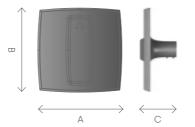
Light source:	LED module
Nominal power range [W]:	13, 22, 31, 44, 52, 62
Luminous flux range [lm]:	1550 - 7050
Colour temperature [K]:	3000, 4000
Mounting version:	top - on the pole

Material of the body:	PP+FG
Colour of the body:	grey
Diffuser material:	PC
Diffuser type:	transparent, frozen
Dimensions A/B/C [mm]:	398/398/175

# Features:

- High impact resistance
- Two types of diffuser opalescent and transparent
- The luminaire is CE certified
- Surge protection (SP10kV)
- H07RN-F cable, 0.6 m long, and IP66 quick connector

Material of the body:	PP+FG
Colour of the body:	grey
Diffuser material:	PC
Diffuser type:	transparent, frozen
Dimensions A/B/C [mm]:	398/398/175



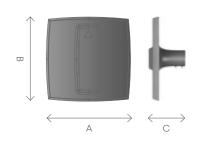
# **Mitra LED Basic**

Light source:	LED module
Nominal power range [W]:	26, 37, 51
Luminous flux range [lm]:	2450, 2750, 3450, 3850, 4750, 5300
Colour temperature [K]:	3000, 4000
Mounting version:	top - on the pole

Material of the body:	PP+FG
Colour of the body:	grey
Diffuser material:	PC
Diffuser type:	MAT
Dimensions A/B/C [mm]:	398/398/174

### Features:

- High impact resistance
- Two types of diffuser opalescent and transparent
- The luminaire is CE certified
- Surge protection (SP10kV)
- H07RN-F cable, 0.2 m long, and IP66 quick connector



max. 92 lm/W IP66 IK07 |




# **Leo Park LED**


max. 130 lm/W IP65 IK07 ||

Light source:	LED module
Nominal power range [W]:	30, 40, 76, 88
Luminous flux range [lm]:	3200, 3700, 4000, 4600, 9300, 11400
Colour temperature [K]:	4000
Mounting version:	top - on the pole

Material of the body:	aluminium
Colour of the body:	graphite, silver
Diffuser material:	РММА
Diffuser type:	transparent
Dimensions A/B [mm]:	ø400/430

- High impact resistance
- Three types of diffuser
- Round, compact aluminium housing
- The luminaire is CE certified
- Avaialble light distribution types: ASM1; RM2; SM1





Aplication of Leo Park LED.

# Medical

lighting





# Good lighting makes everyone feel better

The interior climate and atmosphere depends on many factors. One of the most important is lighting, which can literally "transform" a room. The colour of the light and the size of the stream allows you to create an atmosphere of cosiness or austerity. It is the light that shapes the interior and affects our well-being.

Patients tend to choose a health care facility which will provide them with the best care. We provide the best state-of-the-art lighting which will increase work efficiency of medical staff and create an atmosphere conducive to patient recovery.

# Choosing our dedicated LED luminaires:

- Block the development of pathogens thanks to silver ions (2%) in lamp body
- Decreases electricity consumption guarantee of lower energy bills
- Increases work efficiency of medical staff
- Bolsters the well-being and recovery of patients in hospitals
- · Helps the staff stay focused and increases accuracy and precision in laboratories
- Increases the body's efficiency and effectiveness of exercises in rehabilitation rooms
- Creates the right atmosphere in sanatoriums
- Ensures an adequate level of discretion and peace in hospices
- Supports peace and a homely atmosphere in retirement homes
- Professionally matched lighting helps the elderly lead an autonomous life









# **Compact LED Hygienic**

Light source:	LED module
Nominal power range [W]:	22 - 65
Luminous flux range [lm]:	2700 - 7450
Colour temperature [K]:	4000
Mounting version:	surface, recessed

Material of the body:	ABS with the addition of silver ions (2%)
Colour of the body:	white
Diffuser material:	PC with the addition of silver ions (2%)
Diffuser type:	OPAL, PRM
Dimensions A/B/C [mm]:	620/620/66, 595/595/71

# Features:

- Silver ions inhibiting the development of pathogens
- BIOMASTER certificate
- Ingress protection up to IP65
- For clean rooms

e body:	white
erial:	PC with the addition of silver ions (2%)
<b>:</b> :	OPAL, PRM
A/B/C [mm]:	620/620/66, 595/595/71

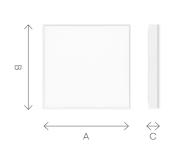
# **Compact LED Evo IP65**

Light source:	LED module
Nominal power range [W]:	24 - 60
Luminous flux range [lm]:	2750-8100
Colour temperature [K]:	3000, 4000
Mounting version:	surface

Material of the body:	ABS
Colour of the body:	white
Diffuser material:	PC
Diffuser type:	OPAL, PRM
Dimensions A/B/C [mm]:	620/620/66

### Features:

- Light
- Classic design
- Very high ingress protection



max. 142 lm/W IP65 IK07 |,||





# Compact LED Evo 1200 IP65

max. 117 lm/W IP65 IK07 |

Light source:	LED module
Nominal power range [W]:	25-58
Luminous flux range [lm]:	2900-7000
Colour temperature [K]:	3000, 4000
Mounting version:	suspended, surface

Material of the body:	ABS
Colour of the body:	white
Diffuser material:	PC
Diffuser type:	OPAL
Dimensions A/B/C [mm]:	1195/250/69

# Features:

- Light
- Classic design
- Very high ingress protection

$\uparrow$					
m					
$\downarrow$					
ე ()					
	$\leftarrow$		Δ		$\rightarrow$

# Labo LED

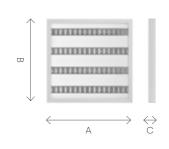
Light source:	LED module
Nominal power range [W]:	32, 48
Luminous flux range [lm]:	2850-4400
Colour temperature [K]:	4000
Mounting version:	suspended, surface

Material of the body:	powder coated steel
Colour of the body:	white
Diffuser material:	PC
Diffuser type:	OPAL, transparent
Dimensions A/B/C [mm]:	595/595/50, 595/595/70

max. 81 lm/W

### Features:

- Meets high requirements
- Solid steel powder-coated body
- Very high ingress protection
- Optics: HE (limited glare) or OPAL (soft light) reflector
- Option: Ra>90
- Shatterproof diffuser
- Glare-reducing louvre luminaire




IP65 IK07 |,||

# Labo & Compact LED





Greater Poland Children's Health Center in Poznań





# Labo LED 1200x600

max. 74 lm/W IP65 IK07 |

Material of the body:	powder coated steel	
Colour of the body:	white	
Diffuser material:	PC	
Diffuser type:	OPAL, transparent	
Dimensions A/B/C [mm]:	1195/595/50, 1195/595/70	

### Features:

Light source:

Nominal power range [W]:

Luminous flux range [lm]:

Colour temperature [K]:

Mounting version:

- Meets high requirements
- Very high ingress protection
- Optics: HE (limited glare) or OPAL (soft light) reflector

LED module


5100-10250

suspended, surface

64-128

4000

- Option: Ra>90
- Shatterproof diffuser
- Glare-reducing louvre luminaire



# Labo LED 1200x300


Light source:	LED module
Nominal power range [W]:	32 - 48
Luminous flux range [lm]:	2850-4400
Colour temperature [K]:	4000
Mounting version:	suspended, surface

Material of the body:	powder coated steel	
Colour of the body:	white	
Diffuser material:	PC	
Diffuser type:	OPAL, transparent	
Dimensions A/B/C [mm]:	1195/295/50, 1195/295/70	

81 lm/W

IP65 IK07

- Meets high requirements
- Solid steel powder-coated body
- Very high ingress protection
- Optics: HE (limited glare) or OPAL (soft light) reflector
- Option: Ra>90
- Shatterproof diffuser
- Glare-reducing louvre luminaire



Bactericidal and virucidal

lamps



## Let's be safe

## every day!

In a clinic, office, restaurant or in the underground... Wherever you are, you will feel more confident from now on. Widespread vaccinations, social distancing and wearing masks are the main tools in the fight against the COVID-19 pandemic. And another important thing for people's safety is efficient disinfection.

We present a line of luminaires dedicated for air and surface disinfection. Thanks to the UV-C technology, well-known and proven for over 100 years, the Sterilon family is nearly 100% effective in removing viruses, bacteria and mould.

**UV-C Sterilon** Family

## Products certified by Polish National Institute of Hygiene


Evdence-based efficiency











## Because trust really matters

Ultraviolet light is an effective tool in the fight against viruses, bacteria and mould. For many years, it has been widely used in medical institutions: in hospitals, for decontamination of operating theatres, treatment rooms, patient rooms, medical tools and devices.

UV-C light disinfection is also commonly used to pasteurise milk, decontaminate means of transport and sterilise tools in beauty and hairdressing salons.

With airflow luminaires representing the UV-C Sterilon family, you can safely disinfect rooms occupied by people. This is possible thanks to their design, thanks to which the UV-C light does not leak outside the luminaire.

99,9% neutralisation VIRUSES / BACTERIA / FUNGI



## **UV-C Sterilon** family



7 3

different variants

- 1 **UV-C Sterilon Hepa**Two technologies & high power
- 02 **UV-C Sterilon Flow**Highest quality & top performance
- UV-C Sterilon Flow Premium
  High efficiency & design
- 04 **UV-C Sterilon Air**High quality & high efficiency
- 05 **UV-C Sterilon Air Light** Enhancing safety & portable
- 06 **UV-C Sterilon Car** High Efficient & Compact
- 07 **UV-C Sterilon Air Z1**Mobile & convenient
- 08 **UV-C Sterilon Air Z4**High performance & mobile
- **UV-C Sterilon Square PP**High Efficient & safe
- 10 **UV-C Sterilon Square Hepa**Two technologies & design
- 1 **UV-C Sterilon Square Hepa 2** Two technologies, design & performance
- 2 **UV-C Sterilon Square**Dual functionality & direct disinfection
- 13 **UV-C Sterilon**Direct disinfection & durable







## **UV-C Sterilon Hepa**

IP20

**UV-C Sterilon Flow** 

---- Available Mono budget version

Light source:	UV-C ultraviolet tube
Type of disinfection:	safe air disinfection
Maximum airflow [m3/h]:	200
Maximum area of disinfection:	100 m² (300 m³)
Total power consumption [W]	220

Power cord [m]:	3
Filters:	dust filter, HEPA
Colour of the body:	white/silver, black/gold
Light source lifespan [H]:	9000
Dimensions A/B/C [mm]:	720/260/260

Features:

- High power
- Two technologies
- Control
- Design

Power cord [m]:	3
Filters:	dust filter, HEPA
Colour of the body:	white/silver, black/gold
Light source lifespan [H]:	9000
Dimensions A/B/C [mm]:	720/260/260



Light source: UV-C ultraviolet tube Type of disinfection: safe air disinfection Maximum airflow [m3/h]: 200 for 144W, 160 for 72W

 $40 \text{ m}^2 \text{ (120m}^3\text{) for 144W}$ Maximum area of disinfection: 25 m<sup>2</sup> (75m<sup>3</sup>) for 72W

**Total power consumption [W]** 155 for 144W, 82 for 72W

#### Features:

- Portable
- Design
- High efficiency
- Multiple mounting options and accessories

Power cord [m]: 3 Filters: dust filter Colour of the body: white/silwer Light source lifespan [H]: 9000 724/160/220 for 144W Dimensions A/B/C [mm]: 724/160/160 for 72W



IP20



## **UV-C Sterilon Flow Premium**


IP20 |

Light source:	UV-C ultraviolet tube
Type of disinfection:	safe air disinfection
Maximum airflow [m3/h]:	200 for 144W, 160 for 72W
Maximum area of disinfection:	40 m <sup>2</sup> (120m <sup>3</sup> ) for 144W 25 m <sup>2</sup> (75m <sup>3</sup> ) for 72W
Total power consumption [W]	155 for 144W, 85 for 72W

Power cord [m]:	3
Filters:	dust filter
Colour of the body:	white/silver, black/gold
Light source lifespan [H]:	9000
Dimensions A/B/C [mm]:	724/160/220 for 144W 724/160/160 for 72W

- Airflow control
- Great design
- High efficiency
- Multiple mounting options and accessories

rower cord [m].	ŭ
Filters:	dust filter
Colour of the body:	white/silver, black/gold
Light source lifespan [H]:	9000
Dimensions A/B/C [mm]:	724/160/220 for 144W 724/160/160 for 72W





Aplication of UV-C Sterilon Flow Premium - Catavina Offices in Kraków





### **UV-C Sterilon Air**

IP20

<b>UV-C Sterilon</b>	Air	Light
----------------------	-----	-------

Light source:	UV-C ultraviolet tube
Type of disinfection:	safe air disinfection
Maximum airflow [m3/h]:	160 for 144W 110 for 72W
Maximum area of disinfection:	40 m <sup>2</sup> (120m <sup>3</sup> ) for 144W 25 m <sup>2</sup> (75m <sup>3</sup> ) for 72W
Total power consumption [W]	142 / 78

Power cord [m]:	3 (depend on version)
Filters:	dust filter
Colour of the body:	white/silwer
Light source lifespan [H]:	9000
Dimensions A/B/C [mm]:	600/148/148

## Maximum area of di Total power consumption [W] 142 / 73

disinfection:	50 m <sup>2</sup> (150m <sup>3</sup> ) for 144W 30 m <sup>2</sup> (90m <sup>3</sup> ) for 72W
mation [W]	1/.2 / 73

UV-C ultraviolet tube

safe air disinfection

220 / 110 (ECO) for 144W

160 / 110 (ECO) fot 72W

#### Features:

Light source:

Type of disinfection:

Maximum airflow [m3/h]:

- Airflow control
- Safe
- High efficiency
- Multiple mounting options and accessories

Power cord [m]:	3 (depend on version)
Filters:	dust filter
Colour of the body:	white / endcap grey
Light source lifespan [H]:	9000
Dimensions A/B/C [mm]:	600/148/148, 679/148/148 (stativ), 717/230/230 (wheels)



#### Features:

- Airflow control
- High efficiency
- Multiple mounting options and accessories



228

IP20



## **UV-C Sterilon Car**


IP20 |

Light source:	UV-C ultraviolet tube
Type of disinfection:	safe air disinfection
Maximum airflow [m3/h]:	84
Maximum area of disinfection:	depend of vehicle type
Total power consumption [W]	28

Power cord [m]:	3 m for 230V 5 m for 12V & 24V
Filters:	dust filter
Colour of the body:	white / endcap grey
Light source lifespan [H]:	9000
Dimensions A/B/C [mm]:	407/145/148

- Practical
- Quiet
- Compact











UV-C Sterilon Car devices in LuxSebTrans buses.





### **UV-C Sterilon Air Z1**

IP20 |

**UV-C Sterilon Air Z4** 

Light source:	UV-C ultraviolet tube
Type of disinfection:	safe air disinfection
Maximum airflow [m3/h]:	220 / 110 [ECO] for 144W 160 / 110 [ECO] for 72W
Maximum area of disinfection:	50 m <sup>2</sup> (150m <sup>3</sup> ) for 144W 30 m <sup>2</sup> (90m <sup>3</sup> ) for 72W
Total power consumption [W]	143 / 73

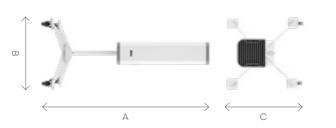
Power cord [m]:	3
Filters:	dust filter
Colour of the body:	white / endcap grey
Light source lifespan [H]:	9000
Dimensions A/B/C [mm]:	1082/471/471

Light source:	UV-C ultraviolet tube
Type of disinfection:	safe air disinfection
Maximum airflow [m3/h]:	4x220 for 576W 4x110 for 288W
Maximum area of disinfection:	800 m³ (250m²) for 576W 440 m³ (150m²) for 288W
Total power consumption [W]	580 / 312

Power cord [m]:	3
Filters:	dust filter
Colour of the body:	white / endcap grey
Light source lifespan [H]:	9000
Dimensions A/B/C [mm]:	1082/471/471

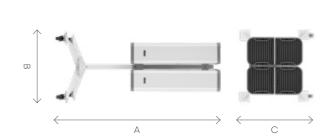
#### Features:

- Practical
- Mobile
- High efficiency
- Safe



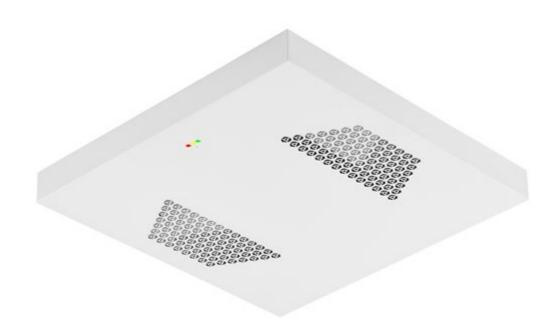
#### Features:

- Very high airflow
- Efficient
- Mobile
- Safe
- For large spaces



232

IP20 |



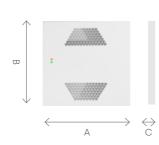
## **UV-C Sterilon Square PP**

IP20

Light source:	UV-C ultraviolet tube
Type of disinfection:	safe air disinfection
Maximum airflow [m3/h]:	120
Maximum area of disinfection:	30 m² (90 m³)
Total power consumption [W]	72

Power cord [m]:	n/a
Filters:	dust filter
Colour of the body:	white
Light source lifespan [H]:	9000
Dimensions A/B/C [mm]:	595/595/70

- Safe & quiet
- Easy mounting
- Surface, suspended and recessed mounting
- The luminaire is equipped with time counter
  used for indicating the consumption of UV-C tubes






Aplication of UV-C Sterilon Square PP in school classrom.









## **UV-C Sterilon Square Hepa**

IP20

## UV-C Sterilon Square Hepa 2

Light source:	UV-C ultraviolet tube
Type of disinfection:	safe air disinfection
Maximum airflow [m3/h]:	200m³
Maximum area of disinfection:	70m²
Total power consumption [W]	178

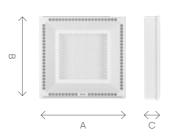
Power cord [m]:	n/a
Filters:	dust filter, HEPA
Colour of the body:	white
Light source lifespan [H]:	9000
Dimensions A/B/C [mm]:	595/595/158

Light source:	UV-C ultraviolet tube
Type of disinfection:	safe air disinfection
Maximum airflow [m3/h]:	150m³, 220m³ (carbon filter/F7)
Maximum area of disinfection:	70m²
Total power consumption [W]	160

Power cord [m]:	n/a
Filters:	carbon filter, HEPA
Colour of the body:	white
Light source lifespan [H]:	9000
Dimensions A/B/C [mm]:	625/625/158

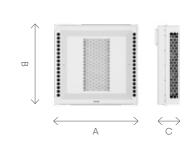
#### Features:

- High power
- Two technologies
- Saf
- Design



#### Features:

- High power
- Two technologi
- Safe
- Design



IP20



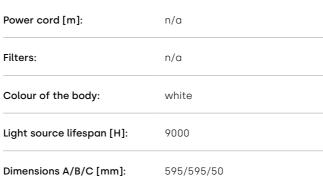
## **UV-C Sterilon Square**

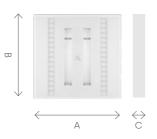
IP20

Light source:	UV-C ultraviolet tube
Type of disinfection:	direct surface disinfection
Maximum airflow [m3/h]:	n/a
Maximum area of disinfection:	20 m²
Total power consumption [W]	20

Power cord [m]:	n/a
Filters:	n/a
Colour of the body:	white
Light source lifespan [H]:	9000
Dimensions A/B/C [mm]:	595/595/50

- Dual functionality LED + direct disinfection
- Function of protection against exposure to UV-C radiation (inverted RCR sensor)
- Surface, suspended and recessed mounting
- Easy mounting
- Simple design







Aplication of UV-C Sterilon Square (direct surface disinfection) in office room.



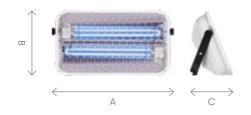
**UV-C Sterilon** IP20


Light source:	UV-C ultraviolet tube
Type of disinfection:	direct surface disinfection
Maximum airflow [m3/h]:	n/a
Maximum area of disinfection:	35 m² for 108W, 25 m² for 72W, 15m² dla 36W
Total power consumption [W]	36, 108/72

Power cord [m]:	5
Filters:	n/a
Colour of the body:	white
Light source lifespan [H]:	9000
Dimensions A/B/C [mm]:	480/270/100 for 108W & 72W, 320/216/95 for 36W

- Portable & light
- Direct disinfection
- Durable
- Possibility to use with Future Stand tripod

Power cord [m]:	5
Filters:	n/a
Colour of the body:	white
Light source lifespan [H]:	9000
Dimensions A/B/C [mm]:	480/270/100 for 108W & 72W, 320/216/95 for 36W







Aplication of UV-C Sterilon (direct surface disinfection) in empty hotel room.

## Investment

lighting

**Emergency lighting** 







**Dot LED CS** IP65 IK08 ||


Light source:	LED module
Nominal power range [W]:	1, 2
Luminous flux range [lm]:	140, 260
Colour temperature [K]:	5000
Mounting version:	surface

Material of the body:	PC
Colour of the body:	white
Diffuser material:	РММА
Diffuser type:	transparent
Dimensions A/B [mm]:	ø140/40

Material of the body:	PC
Colour of the body:	white
Diffuser material:	РММА
Diffuser type:	transparent

#### Features:

- Very high ingress protection
- 1- or 3-hour operating range auto-testing
- Auto-testing function
- 3 types of light distribution
- Autonomous emergency luminaire
- Two types: maintained (M) and non maintained NM



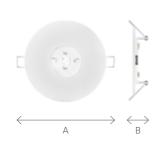
**Dot LED CR** 

Light source:	LED module
Nominal power range [W]:	1, 2
Luminous flux range [lm]:	140, 260
Colour temperature [K]:	5000
Mounting version:	surface


Material of the body:	PC
Colour of the body:	white
Diffuser material:	РММА
Diffuser type:	transparent
Dimensions A/B [mm]:	ø135/30

#### Features:

- Very high ingress protection
- 1- or 3-hour operating range
- Auto-testing function
- 3 types of light distribution
- Autonomous emergency luminaire
- Two types: maintained (M) and non maintained NM



IP65 IK08 ||





Lumax S LED IP40 IK08 II

Light source:	LED module
Nominal power range [W]:	2
Luminous flux range [lm]:	250
Colour temperature [K]:	5000
Mounting version:	surface

Material of the body:	PC
Colour of the body:	white
Diffuser material:	PC
Diffuser type:	PRM
Dimensions A/B/C [mm]:	350/120/75


- Classic design
- Universal: maintained or non-maintained emmergency lighting
- Highly efficient LEDs and batteries
- Visibility of the sign 20m





Aplication of Dot LED CS - corridor in an apartment building.

Intelligent light management system



## **Your Light**

## under control

CLUE CITY is a technologically advanced system that remotely manages and controls road luminaires. Optimises energy efficiency and monitors the status of each luminaire.

Is intuitive, reliable and secure. Provides accurate real-time control of street lighting infrastructure. The cloud-based interface is available to the administrator 24/7 from any device connected to the Internet.





See how it works: lenalighting.com/cluecity-en

#### CLUE CITY enables:

- · Remote luminaire management.
- Creating a luminaire working schedule and adjusting the light level in selected hourly intervals.
- Creating groups of luminaires, which facilitates the management of lighting in selected areas.
- Geolocation and visualisation of street luminaires on the map.
- Accurate measurement of energy consumption and its recording and archiving.
- Monitoring the working conditions of the light source and the driver.
- Monitoring the wear of LED components. The obtained data will keep the system administrator
  informed about a possible need to replace a luminaire, which translates into lower maintenance
  costs and significantly shortens the response time.
- Multi-level management of system users.



CLUE CITY operating diagram. Two-way communication and lighting management.



Properly adjusted light improves the comfort of life, efficiency and employees' safety, as well as the cognitive abilities of students. From work and education, through relaxation and fun.

System's scalability allows CLUEIN to be applied regardless of the size of the facility. It will prove perfect in one room, as well as in the entire building complex.

No need forroverhauls, cutting into walls or cabling. Easy access via application installed in your smartphone enables to see the world in a better light.

CLUEIN can be used in both open space office areas and in individual offices. It will prove perfect in conference rooms, passageways, reception areas, lobbies and social rooms



See how it works:

enalighting.com/cluein-en

## Adapts light to current user's needs, while optimising the use of energy.

This is CLUEIN system



**Human Centric** Lighting

#### — DALI / DALI 2

DALI (Digital Addressable Lighting Interface) is a fully digital communication protocol enabling communication between the installation's end components (luminaires) and the control system, regardless of the applied technological solutions. It allows to build complete lighting systems based on components from any manufacturer.

#### — Internet of things - IoT

Uniquely identifiable items can directly or indirectly collect, process or exchange data via an electrical installation or intelligent KNX, or a computer network, or a dedicated DALI network. The system enables remote control via mobile devices and is compatible with existing BMS systems, such as KNX. It is also possible to control larger facilities/installations using an enhanced interface via the PC Platform. Thanks to this solution, it is possible to control the peripherals of building automation.

#### — Corridor function

The basis for the operation of a dual-beam luminaire (equipped with the so-called corridor function) is the use of a two-circuit track or a dimmable driver in combination with a motion sensor. In both cases the luminaire works, for example, in a 10/100 system. When the luminaire is at rest, it constantly emits 10% of the nominal flux value, and when it detects movement, it smoothly switches into 100% mode. The corridor solution is especially useful in places, where constant minimal illumination of the monitored surface is required.

#### DIMM 1-10V control

Most LED luminaires can be equipped with a dimmable DIMM 1-10 V power supply. The wide possibilities offered by modern LED modules can be exploited to their full capacity, if the luminaires are connected to the 1-10V CONTROL analogue lighting control system. This solution allows you to control each individual luminaire or a group of luminaires and maximise savings without any adverse effects on LED modules' durability.

#### PIR - Passive infrared sensor

Directional, passive infrared sensor allowing precise control of lighting. Works in a specific area minimising the number of false alarms (excitations). The sensor allows to adjust illuminance (day-night identification), length of working time (switch off delay) and effective range of operation (distance from sensor and detection area). In addition, it allows you to indicate the monitored direction of detection. It allows to adjust the luminaire's operation mode to save up to 90% of the energy consumed.

#### — Tunable white

Tunable White (Human Centric Lighting) is a technology that allows the user to control the colour (colour temperature) and luminous flux of a single or group of luminaires, reflecting the natural light whose colour and intensity changes over the day. The Human Centric Lighting system, which uses Tunable White luminaires, also allows luminaires to adapt to current needs and activities, regardless of the time of day. There are two types of LEDs in the luminaire and the DALI bus, prompted via the touch panel or application, controls the colour and luminous flux. Manual control is possible or scenes can be pre-set.

#### — Radio motion sensor

Active microwave sensor invisible from the outside, allowing more efficient use of lighting – it reduces energy consumption and the corresponding costs of energy. It provides intelligent lighting control and allows you to maintain high luminaire tightness (installation inside the luminaire). Using the sensor does not affect the lifespan of the LED panels. The sensor allows to adjust illuminance (day-night identification), length of working time (switch off delay) and effective range of operation (detection field radius). It allows to adjust the luminaire's operation mode to save up to 90% of the energy consumed. RCR sensors are also available in the Bluetooth version and are used in corridor systems, offering smooth brightening after motion detection and the daylight harvest function. It is possible to purchase the sensor in a standalone version or as a component.

#### Lighting control system

It allows you to reduce energy consumption by using daylight and automatic switching the light off in the absence of people. The system includes three highly advanced miniature sensors linked to a controller using a set of predefined modes. The lighting control system uses the DALI protocol, developed with the purpose of simplicity of use and providing energy efficiency up to 75%. The light sensor works in the band of visible light (perceived by the human eye), automatically adjusting the level of artificial lighting to the intensity of daylight without causing any visual discomfort for the people remaining inside the room. The motion sensor precisely detects the movement of people. It works in conjunction with the delay function to ensure optimal lighting performance in offices.

## **Accessories** - industrial lighting

### — Tytan LED Family

2450lm 830 - lighting module	941856
2650lm 840 - lighting module	941375
2650lm 850 - lighting module	942358
4150lm 830 - lighting module	941863
4550lm 840 - lighting module	941382
4550lm 850 - lighting module	942365
7300/8400lm 830 - lighting module	941870
7850/9050lm 840 - lighting module*	941399
7850/9050lm 850 - lighting module	942372

#### Tytan 2 LED 1450mm

5250lm 830 - lighting module	941887
5650lm 840 - lighting module	941405
5650lm 850 - lighting module	942389
6550lm 830 - lighting module	941894
7050lm 840 - lighting module	941412
7050lm 850 - lighting module	942396
10500lm 830 - lighting module	941900
11300lm 840 - lighting module**	941429
11300lm 850 - lighting module	942402

#### Tytan 2 LED Basic 1150mm & 1450mm Tytan 2 LED Basic Multi 1150mm

•	
1150mm 3900lm 840 - lighting module	367267
1150mm 5850lm 840 - lighting module	367274
1150mm 6800lm 840 - lighting module	367281
1450mm 6250lm 840 - lighting module	367304
1450mm 10000lm 840 - lighting module	367298

#### Tytan 2 LED Chemo 1150mm & 1450mm

1150mm 4550lm 840 - lighting module	367311
1150mm 7850lm 840 - lighting module	367328
1450mm 11300lm 840 - lighting module	367335
1450mm 5650lm 840 - lighting module	367342

#### Tytan 2 LED Hall 1150mm & 1450mm

1150mm 8200lm 840 60D - lighting module	367106
1150mm 8250lm 840 70D - lighting module	367113
1150mm 8350lm 840 90D - lighting module	367120
1450mm 10200lm 840 60D - lighting module	367229
1450mm 10300lm 840 70D - lighting module	367236
1450mm 10400lm 840 90D - lighting module	367243

#### Tytan Multi LED / Tytan LED Pro 1150mm & 1450mm

1150mm 2500-4300lm 840 - lighting module	358937
1150mm 5000-8700lm 840 - lighting module	358944
1450mm 3150-5450lm 840 - lighting module	358951
1450mm 6300-10800lm 840 - lighting module	358968
Protective grid 1152 mm	907913
Protective grid 1432mm	907920
Adjustable handle (set of 2)	908200
Breathable gland grey M20*1.5 IP67	16000507
M16 stuffing box plug	60000006


### \* fits to: Tytan 2 LED Endura Plus 4750lm 840 / Tytan 2 LED Endura Plus 7050lm 840 / Tytan 2 LED Endura Minus 9050lm 840


### — Industry IP66 LED

Adjustable handle (set of 2)	Adjustable handle (set of 2)	908200	
	Connector IP68 (Y)	800ML208	

#### — Industry 2 LED

Aluminium raster 1210mm	540011
Aluminium raster 1490mm	540004
Protective grid 1210 mm	541568
Protective grid 1490 mm	541254
Protective grid 1490 mm x 3	539992
Suspension cord for chain (pack of 2)	541247
Pendant hook on wire (pack of 2)	543944
Adjustable handle (set of 2)	908200









Aluminium raster

Protective grid

Suspension cord for chain

Pendant hook on wire

#### — Linea 2 LED

840 mm cover	966330
Closing set	966323
LS2 5P blank module	966309
LS2 7P blank module	966316
LS2 5P blank module	966644
LS2 7P blank module	966651

<sup>\*\*</sup> fits to: Tytan 2 LED Endura Plus 8200lm 840 / Tytan 2 LED Endura Minus 11300lm 840

## **Accessories** - industrial lighting

### — Mimo 2 LED, Mimo 2 LED Basic

Double grip for suspended mounting	100673
Connector IP68 (Y)	800ML208
M16 stuffing box plug	60000006





ouble grip for suspended mounting

Connector IP68

### — Oculus LED

Protective grid	964862
Surface mounting handle	964893
Universal bracket	964886
PIR sensor	963674
Motion and dusk sensor	964244

#### — Oculus LED Mini

Protective grid	967030
Surface mounting handle	964893
Universal bracket	964886
PIR sensor	967047
Motion and dusk sensor	967054

### — Hulk 2 LED Basic

Protective grid	964862
Motion and dusk sensor	964244

### — Hulk 2 LED Basic Mini

Protective grid	967030
Motion and dusk sensor	967054

### — Quest 2 LED

Accessory for pole mounting	559921
Accessory for boom mounting 1000 mm	559938
Accessory for boom mounting 1500 mm	559969
Protective grid L	699962
Protective grid M	699979
Future stand tripod	000737









Accessory for pole mounting

ccessory for boom mounting

Protective grid

Future stand tripod

#### — Quest 2 LED HB

Protective grid L	699962
Protective grid M	699979
Protective grid QUEST 2 LED HB (Big)	699948
Protective grid QUEST 2 LED HB (small)	699955

## Accessories - office, architectural lighting

### — Baris 52 LED - suspensions

Power suspension (white)	318030
Power suspension (black)	318047
Power suspension (anodized)	318054
Dali power suspension (white)	318061
Dali power suspensiom (black)	318078
Dali power suspension (anodized)	318085
Suspension cord	318092

### — Universal suspensions

Suspension cord	171512
Electrical suspension cord (round box)	171505
Electrical suspension cord (square box)	171574
Safety suspension (modular ceiling) for Compact LED Evo (recessed version)	904349







— Mounting frames

Plasterboard recessing kit 630x630 mm for 595x95 mm luminaires	999543
Surface frame 600x600 mm for Plano LED Evo	552410
Surface frame 1200x300 mm for Plano LED Evo	552427

### — Brackets for plasterboard mounting

Plasterboard mounting brackets (4 pcs) for Compact LED Evo (recessed version)	630033
Plasterboard clip set (4pcs) for Plano LED Evo	552397

### -- Coria LED - suspensions

Coria Hang set 1 fi 100 white	556647
Coria Hang set 1 fi 100 white dali	556661
Coria Hang set 1 fi 100 black	556654
Coria Hang set 1 fi 100 black dali	556678
Coria Hang set 2 fi 100 white	556685
Coria Hang set 2 fi 100 white dali	556708
Coria Hang set 2 fi 100 black	556692
Coria Hang set 2 fi 100 black dali	556715
Coria Hang set 3 fi 150 white	556722
Coria Hang set 3 fi 150 white dali	556746
Coria Hang set 3 fi 150 black	556739
Coria Hang set 3 fi 150 black dali	556753

### — Plano LED Evo - suspensions:

Hanging string set (4pcs) 552403

## Accessories - street lighting

Steel holder	314049
Grey steel powder coated holder	314056
Mounting bracket Ø76 mm	UL00141



Steel holder






Grey steel powder coated holder

Mounting bracket Ø76 mm

# Professional lighting design is on our side.

Offices: Środa Wielkopolska / Warsaw





Customers of Lena Lighting S.A. may at any time of the investment rely on the professional advice of our experts. We will not only support you in the selection of lighting concept and the products themselves, but we do visualizations and complimentary lighting projects using specialized computer software. We also prepare the analysis of cost-effectiveness and energy-saving Lighting.

**Ready** for your request



# It really matters

We manufacture according to the highest environmental standards



In recent years, we have continued and deepened our growing commitment to promoting an eco-friendly attitude towards business. Being aware of the importance of environmental protection behaviours and future generations inspires us to put maximum effort into offering the highest quality, energy-efficient products; and to make sure that the entire process and technology of their production do not have a negative impact on the ecosystem.

Our efforts and their effectiveness have been confirmed by the ISO 14001 certificate. This means that Lena Lighting has successfully implemented an environmental management system. The overall goal of this system is to create conditions for the functioning of the enterprise in order to minimise the negative impact on the natural environment. We have already succeeded, but we are going to continue our journey and invest in technology and knowledge aimed at care for the natural environment.



Since 1989

## We create the light together











Lena Lighting S.A. ul. Kórnicka 52, 63-000 Środa Wielkopolska, POLAND tel. +48 (61) 28 60 300, e-mail: hello@lenalighting.pl